
## UNIVERSITY OF THE WESTERN CAPE Faculty of Community and Health Sciences RESEARCH MINI THESIS

# Prevalence and patterns of comorbidities in adult HIV-related admissions in a public regional hospital in KwaZulu-Natal

A mini thesis written in partial fulfilment of the qualification of Master's in Public Health in the School of Public Health of the University of the Western Cape.



Department/School: School of Public Health

Supervisor: Prof Brian van Wyk

Co-supervisor: Ms Rifqah Roomaney


Date: 20 October 2021

### Declaration

I declare that "*Prevalence and patterns of comorbidities in adult HIV-related admissions in a public regional hospital in KwaZulu-Natal*" is my own work and that it has not been submitted for any degree or examination in any other university and that all the sources I have used or quoted have been indicated and acknowledged by complete references.

Dr. Yejna Narain

Signed:



### Dedication

This mini thesis is written in memory of, and dedicated to my dear elder brother, Dr and Captain Dheeraj Narain. You always believed in me and in your passing, I find the strength to overcome the challenges faced and continue to make you proud.



### ACKNOWLEDGEMENTS

With God all things are possible. I firstly thank the Almighty for allowing the completion of this Master's qualification.

I place on record my sincere gratitude to my supervisor, Prof Brian van Wyk, for support and guidance through this research; my co-supervisor, Ms Rifqah Roomoney, for assisting in reviewing my very many drafts and Dr Dhiren Sadhabiriss, for assistance with statistical analysis.

My parents, Anil and Renuka; second parents, Vani and Ricky, and dear brother and sister-inlaw, Akhil and Siobahn, I am profoundly grateful for the support and love through these studies. For the girls' pickups, stayovers, and hot meals to help get some extra hours in, I thank you all.

My dear daughters, Maheera, Kaveera and Senriya, anything is possible if you put your mind to it. You three little girls were my guiding stars to completing these studies.

Last and most especially, my dear husband, Dr Strinivasen Gounden, I am eternally grateful for your unwavering support and guidance through these studies and research. For the late nights and long hours reading and rereading drafts and for always believing in me, I love you always and forever.

#### ABSTRACT

**Background**: South Africa has the largest burden of HIV in the world with 7.9 million people living with HIV and 4.4 million registered on antiretroviral therapy (ART) in 2017. KwaZulu-Natal is hardest hit by the HIV epidemic with a prevalence of 27% among adults aged 15 to 49 years old. With the widespread ART uptake, the spectrum of HIV related admissions in hospitals has changed over the last decade. Hypertension, diabetes, cardiovascular disease, and renal failure have become significant reasons for inpatient care. Increased life expectancy, rising non-communicable diseases (NCDs) and easier access to ART have played a significant change in the landscape of inpatients as compared to the pre-ART era. To provide integrated healthcare to the patient, it is necessary to understand the prevalence and patterns of HIV comorbidities for efficient and effective service delivery to HIV patients at facility-level.

Aim: The current study aimed to describe the prevalence and patterns of HIV-related comorbidities in adult hospital admissions in iLembe, KwaZulu-Natal.

**Methodology:** A retrospective, cross-sectional survey was conducted of all adult HIV-related admissions between 1<sup>st</sup> October and 31<sup>st</sup> December 2019. Clinical and demographic characteristics were extracted from admission and discharge records, and laboratory data was collected via the National Health Laboratory Services using Labtrack. Summative and inferential analyses were done using SPSS v 23.5111 Of the

Ethics clearance was obtained from the Biomedical Research Ethics Committee of the University of the Western Cape, and permission to access patient data from the hospital management as well as the KwaZulu-Natal Department of Health's Health Research and Knowledge Management Department and National Health Research Committee.

**Results:** There were 1 269 admissions during the study period; of which 301 cases fulfilled the study inclusion criteria and 289 (96.0%) full medical records could be traced and entered analysis. The median age of participating patients was 38 years (IQR =18.5). It was found that 219 (75.8%) knew their HIV [positive] status upon admission; of which 76.7% (n=168) were on ART; and of the last-mentioned 65.8% (n=144) were virally suppressed. Hypertension (20%, n=59), chronic kidney disease (10.4%, n=30), dyslipidaemia (9.3%, n=27), diabetes (8%, n=23) and cardiovascular disease (5.6%, n=16) were the most prevalent health conditions. Just under a third (31.8%; n=92) of the participants reported a history of TB. Patients admitted

with a new or existing NCD had a significantly shorter in-hospital stay than patients admitted for an infectious cause (Median: 6.5 vs 9 days; p=0.037).

#### Conclusions

As South Africa aims to reach the 90-90-90 targets, HIV comorbidity with NCDs like hypertension, diabetes, dyslipidaemia, and chronic kidney disease is a growing problem in people living with HIV (PLWH). This new paradigm of an old disease warrants an integrated approach, that is holistic in nature. Increased community testing, improving linkage to health care and addressing adherence will play a key role in this next phase of the HIV pandemic.

Keywords: HIV, Anti-retroviral Therapy, Mortality, Admission, Hypertension, Diabetes, Chronic renal failure, Cardiovascular disease, Malignancy, Comorbidity, AIDS, Non-

communicable disease



### LIST OF ACRONYMS

Acronym	Description
AIDS	Acquired immunodeficiency syndrome
ART	Antiretroviral therapy
BMI	Body mass index
ССМ	Cryptococcal meningitis
CVD	Cardiovascular disease
СЕО	Chief executive officer
СКД	Chronic kidney disease
GJGMRH	General Justice Gizenga Mpanza regional hospital
HIV	Human immunodeficiency virus
HCW	Health care worker
HSRC	Human Science Research Council
IQR	Interquartile Range
KZN	KwaZulu-Natal
KS	Kaposi sarcoma
LOS	Length of stay
NCD	Non-communicable disease
PLWH	People living with HIV 7 of the
РСР	Pneumocystis carinii pneumonia
SANDOH W	South African National Department of Health
ТВ	Tuberculosis
UWC	University of Western Cape
UNAIDS	Joint United Nations Programme on HIV/AIDS
WHO	World Health Organisation

## TABLE OF CONTENTS

# Contents

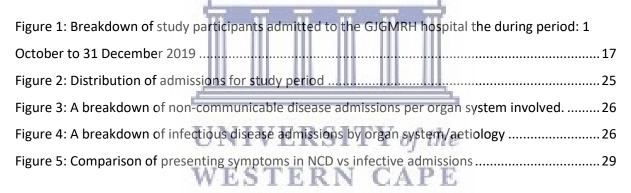
Declarationi
Dedicationii
ACKNOWLEDGEMENTS iii
ABSTRACTiv
List of Acronymsvi
TABLE OF CONTENTS vii
LIST OF TABLESix
LIST OF FIGURESix
APPENDICES ix
CHAPTER 1. INTRODUCTION 1 1.1 Background
1.1 Background
1.2 HIV epidemic in South Africa and KwaZulu-Natal1
1.3 Impact of antiretroviral therapy1
1.4 HIV and comorbidities2
1.5 Problem Statement
1.6 Aims and Objectives
1.7 Outline of mini-thesis. UNIVERSITY of the
CHAPTER 2. LITERATURE REVIEW
2.1 Impact of ART exposure on disease profile of HIV infected patients
2.2 Profile of hospital admissions5
2.3 HIV comorbidities
2.3.1 Infectious diseases associated with HIV7
2.3.2 Non-communicable diseases8
2.4 Summary
CHAPTER 3. METHODOLOGY
3.1 Study setting
3.2 Study design
3.3. Study Population and Sampling13
3.3.1 Inclusion criteria13
3.3.2 Exclusion criteria13
3.3.3 Sample size calculation13
3.4 Data Collection

3.5 Data analysis	14
3.6 Validity and reliability	15
3.7 Ethics considerations	15
CHAPTER 4. RESULTS	17
4.1 Realization of sample size	17
4.2 Sociodemographic and clinical characteristics of HIV patients at admission	
4.3 Immunological and virological profile of HIV patients	19
4.4 Comparison of New and Pre-existing non-communicable disease	23
4.5 Reasons for admissions	25
4.6 Clinical presentation of patients admitted to hospital	29
4.7 Summary of results	29
CHAPTER 5. DISCUSSION	
5.1 Characteristics of HIV patients admitted to hospital	
5.2 Report on 90-90-90 Targets 5.3 Reasons for hospital Admissions of people with HIV	31
5.3 Reasons for hospital Admissions of people with HIV	
5.4 HIV comorbidities	
5.5 Reason for lower prevalence of NCD in study population	
5.6 Immunological and virological profile of hospital inpatients with HIV	
5.7 WHO Clinical staging of inpatients admitted to GJGMRH	
5.8 Limitations of the study	
CHAPTER 6. CONCLUSIONS AND RECOMMENDATIONS TTY of the	
6.1 Conclusions	
6.2 Recommendations WESTERN CAPE	40
REFERENCES	43
APPENDICES	1

#### LIST OF TABLES

Table 1: Sociodemographic and clinical characteristics of HIV patients at admission to GJGMRH (N =
289)
Table 2: Immunological profile by sociodemographic and clinical characteristics of HIV inpatients at
GJGMRH
Table 3: Virological profile by sociodemographic and clinical characteristics of HIV inpatients at
GJGMRH (N=289)
Table 4: Report on 90-90-90 targets at GJGMRH vs district23
Table 5: Prevalence of pre-existing NCDs and newly NCD diagnosed in HIV infected patients admitted
to GJGMRH according to age24
Table 6: Demographic characteristics of study population according to NCD vs infectious cause for
admission

#### LIST OF FIGURES



#### APPENDICES

Appendix I: A breakdown of infectious disease admissions by organ system/aetiology	1
Appendix 2: GJGMRH permission to conduct study	1
Appendix 3: Health Research Development Council Ethics Clearance letter	2
Appendix 4: Health Research Committee KwaZulu-Natal	3

#### **CHAPTER 1. INTRODUCTION**

#### **1.1 BACKGROUND**

South Africa has one of the largest burdens of HIV and AIDS in the world, with 7.9 million people living with HIV in 2017 (HSRC, 2019; SANDOH, 2019). Since 2004, the South African public sector antiretroviral therapy (ART) programme has evolved and developed into one of the largest in the world, with 4.4 million people registered on ART as of 2017 (HSRC, 2019). ART has proved to be highly effective in the management of HIV. ART interrupts viral replication, enabling immune recovery, thus improving survival and quality of life for people living with HIV (Bor, Herbst, Newell & Barnighausen, 2014). The success of ART is demonstrated by an increase in the life expectancy of HIV patients on ART. It is estimated that HIV patients on ART reach between 70-86% of life expectancy in comparison to the HIV negative population (Bor et al., 2014; Johnson et al., 2013). South Africa's ART programme aimed to achieve the ambitious Joint United Nations Programme on HIV/AIDS (UNAIDS) 90-90-90 targets by 2020 but these had been reached at the time of this study (Meyer-Rath et al., 2017; UNAIDS, 2014).

# **1.2 HIV EPIDEMIC IN SOUTH AFRICA AND KWAZULU-NATAL**

The province of KwaZulu-Natal (KZN) is hardest hit by the HIV epidemic with a prevalence of 27% in all age groups (HSRC, 2019). KZN also has the highest ART exposure rate in the country with 69.8% of all people with HIV on ART, but is still short of UNAIDS 90-90-90 target (HSRC, 2019). The South African national average for virological suppression is 92% whilst KZN only achieved a virological suppression of 67.5% at the end of 2017 (HSRC, 2019; UNAIDS, 2020). South Africa achieved the other 90-90-90 targets: with 92% of people living with HIV in South Africa who know their status; but falling short on the number of people with HIV being on treatment (75%) (UNAIDS, 2020). HIV related admissions accounted for up to 66% and 54% of all admissions in district hospitals and tertiary hospitals in KZN in 2013, respectively (Meintjes et al., 2015).

#### **1.3 IMPACT OF ANTIRETROVIRAL THERAPY**

Sixteen years since the widespread uptake of ART, two-thirds of hospital admissions in public hospitals are HIV-related (Ford et al., 2015; Ford et al., 2016; Meintjes et al., 2015; SANDOH, 2019). It is reported that hospital admissions due to opportunistic infections and AIDS-related

illnesses decreased, and a new spectrum of HIV-related admissions has emerged. For example, in Johannesburg, South Africa, HIV-related admissions accounted for only 45% of all admissions (Long et al., 2016), which is a reduction from the 68% documented at the same facility in 2007 (Thomas et al., 2007). This reduction is attributed to the increase in availability in ART. In Harare, Zimbabwe, HIV related admissions accounted for 46% of admissions to urban/peri-urban hospitals and 66.8% in Lusaka, Zambia (Chihota et al., 2019; Ferrand et al., 2010). The reason for the lower non-HIV related admissions in South Africa as compared to Zambia and Zimbabwe could be attributed to a better level of virological suppressions amongst HIV infected individuals (UNAIDS, 2017).

Hypertension, diabetes, cardiovascular disease and renal failure are noted to be the most prevalent reasons for inpatient care in Sub-Saharan Africa (Gouda et al., 2019). This increasing trend can be attributed to an aging population especially due to the effect of ART (Bor et al., 2014; Gouda et al., 2019; Johnson et al., 2013). This change in the spectrum of inpatient cases is contributed to the increased life expectancy of HIV patients on ART - to approximate the life expectancy of the general population - and the increasing prevalence of non-communicable diseases (Bor et al., 2014; Gouda et al., 2019; Johnson et al., 2019; Johnson et al., 2013). The abovementioned change in reasons for admission brings to light new challenges for treating HIV patients in hospitals.

# 1.4 HIV AND COMORBIDITIES

An aging population on ART places patients living with HIV infection at higher risk of developing multimorbidity (Kim et al., 2012). This demographic shift is affecting the landscape of non-communicable diseases (NCDs) in patients on ART (Boyd & Lucas, 2014). A multidisciplinary team is recommended to manage HIV infected individuals with multimorbidity. It is advocated that a patient-centred approach at the primary health level may improve patient outcomes in this changing landscape (Boyd & Lucas, 2014). The integrated HIV and TB treatment centre is the current standard in models of HIV care delivery in South Africa in keeping with the World Health Organisation's (WHO) 2012 recommendations (SANDOH, 2020; WHO, 2012). However, Broom et al. (2012) and Chu and Selwyn (2011) both suggested that a chronic disease model for the aging population with HIV infection is beneficial due to the high prevalence of comorbid conditions and screening for risk factors of

NCD in patients with HIV infection (Broom et al., 2012). With the spectrum of HIV-related diseases changing, a change in the approach to HIV infected individuals is required. Njuguna et al. (2018) described multiple nodes of services that integrated HIV and NCD care in Southern Africa which were feasible and could be implemented using existing infrastructure. These nodes or modalities include, amongst others, community-based integrated HIV and NCD screening and referral; screening for NCD in people living with HIV; integrated HIV/NCD care at facilities; differential care for stable patients with NCD and HIV infection (Njuguna et al., 2018).

#### **1.5 PROBLEM STATEMENT**

It is expected that KZN, as well as the rest of South Africa, will experience an evolution in the type of hospital admissions for HIV patients. Levitt, Steyn, Dave and Bradshaw (2011) postulated that HIV patients will present as inpatient admissions with non-infectious conditions to a greater proportion compared to HIV-related opportunistic infections, as also observed by Oni et al. (2015) in the Western Cape province. Case management of HIV patients has thus changed from mostly treating opportunistic infections towards the holistic management of comorbidities, NCDs. It is, therefore, argued that an integrated health model is required in the new era of HIV treatment that is characterised by an ever-increasing comorbid burden. This presents a departure from the historical specialised ART clinics and services towards comprehensive health care at the primary level. A whole-patient, integrated approach to the management of a patient with chronic conditions is required to replace the current disease-specific approach (Tinetti, Naik & Dodson, 2016). It is, therefore, imperative to determine the prevalence and patterns of comorbidities in HIV patients as they present in local settings so that the health service delivery for HIV patients can be reoriented to be more efficient and effective.

#### **1.6 AIMS AND OBJECTIVES**

The aim of the current study was to determine the prevalence and profile of comorbidities in adult HIV related admissions to General Justice Gizenga Mpanza Regional Hospital (GJGMRH) in KwaZulu-Natal between 1 October and 31 December 2019.

The objectives of the proposed study were:

• To describe the demographic and clinical profiles of HIV patients admitted to medical wards in GJGMRH.

http://etd.uwc.ac.za/

- To describe the reasons for admission of HIV patients.
- To describe the pattern of admissions with respect to non-communicable diseases and infectious diseases.
- To describe the prevalence and patterns of comorbidities in admitted HIV patients.

#### **1.7 OUTLINE OF MINI-THESIS**

The current chapter elaborated on the introduction to and outline of the mini thesis.

In **Chapter 2** the literature on admissions to medical wards in patients with HIV infection, in South Africa is reviewed. The literature review primarily focuses on HIV/AIDS, the effects of ART on inpatient admissions and the effects of non-communicable diseases on admissions in an era of widespread ART usage.

**Chapter 3** describes the methodology used in the current study and the study setting. The study design, data collection and analysis methods are described and motivated.

In **Chapter 4** the study results are presented. An analysis of the results is presented using tables and graphs to allow interpretations, inferences, and conclusions from them.

Chapter 5 presents a discussion of the results in relation to relevant current literature.

# WESTERN CAPE

In **Chapter 6**, conclusions are drawn based on the main research findings and recommendations are offered for research, policy, and practice.

#### **CHAPTER 2. LITERATURE REVIEW**

This literature review covers the impact that ART has had on the disease profile of patients with HIV infection, including the impact ART has had on the profile of inpatient admissions to hospitals in South Africa since 2004. The recent literature on HIV comorbidities and the epidemiological changes that have occurred due to widespread ART usage are also reviewed and synthesised.

# 2.1 IMPACT OF ART EXPOSURE ON DISEASE PROFILE OF HIV INFECTED PATIENTS

Cohort studies in high-income countries have shown that people living with HIV (PLWH) have a higher prevalence of comorbidities compared to those that did not have HIV (Goulet et al., 2007) and that they tend to present with multiple comorbidities (De Francesco et al., 2018).

The roll-out of ART in South Africa has improved the life expectancy and survival of HIV patients (Bor et al, 2014), as also observed in other parts of the world (UNAIDS, 2017). Palella et al. (2006) found that patients retained on ART lived longer and had higher CD4 cell counts at death compared to those who were not on ART. They also tended to die due to non-HIV related illnesses. Patients with advanced HIV infection (CD4 cell counts < 200 cells/mm<sup>3</sup>) on ART had predominantly renal, vascular and pulmonary disease whilst hypertension was associated with patients with CD4 cell counts of more than 200 cells/mm<sup>3</sup> (Goulet et al., 2007). Another study showed lower mortality in HIV patients on ART. In their retrospective chart review of hospitalized HIV infected patients between 2004 to 2008 in New York City, people on ART had lower mortality and most of the in-hospital deaths of HIV infected patients were related to non-HIV related illnesses (Kim et al., 2013). The study also identified poor prognostic factors for death in hospitalized HIV infected individuals as low CD4 cell count, female sex, and poor adherence to ART.

#### 2.2 PROFILE OF HOSPITAL ADMISSIONS

Overall, hypertension and diabetes are the main reason for adult patients seeking primary health care in South Africa (Mash et al., 2012). However, Long et al. (2016) found that the most common reasons for admissions in a regional urban hospital in South Africa were TB, bacterial infections and cardiovascular disease - in both HIV infected and non-infected patients. Meintjes

et al. (2015) confirmed TB and bacterial infections as the most common diagnosis of HIV infected patients at admission, and that deaths in HIV infected patients were due to TB and AIDS-defining illnesses.

HIV still accounts for almost two-thirds of the medical admissions in South African hospitals (Meintjes et al., 2015). In the study in New York City by Kim et al. (2013), admissions to hospitals for HIV infected individuals were mainly for non-HIV related conditions (hypertension and diabetes) and sepsis. This is in contrast to South Africa, where TB and bacterial infections were the main reasons for admissions amongst HIV patients (Long et al., 2016; Meintjes et al., 2015).

Van Heerden et al. (2017) found the prevalence of HIV and NCDs in peri-urban KZN was high. This could signal a change in the expected patterns of admissions in South Africa to resemble first world countries (Kim et al., 2013). The setting in which the study by Van Heerden et al. (2017) was conducted, resembled the iLembe District in its peri-urban setting with high unemployment, low income, and high HIV prevalence. Massyn, Barron, Day, Ndlovu and Padarath (2020) confirmed a high prevalence of diabetes, obesity, and hypertension in the iLembe District.

#### 2.3 HIV COMORBIDITIES

With the advent of widespread ART uptake in South Africa, patterns of comorbidities have changed when compared to the pre-ART era (Badri, Wilson & Wood, 2002). Hypertension has been shown to have a higher prevalence in HIV infected individuals than HIV uninfected individuals (Schouten et al., 2014). Not only are NCDs more common in HIV affected individuals, but they also occur about 10 years earlier than HIV uninfected individuals (Guaraldi et al., 2011). Although infectious diseases were the predominant reason for admission in the pre-ART era, cardiovascular diseases have shown an increase due to multiple factors relating to the effects of the virus and the effects of ART (Long et al., 2016). AIDS-defining illnesses together with NCDs hypertension, diabetes, cardiovascular, renal disease, and malignancies will be discussed further.

#### 2.3.1 INFECTIOUS DISEASES ASSOCIATED WITH HIV

Tuberculosis (TB) and other AIDS-defining illnesses such as cryptococcal meningitis (CCM) and pneumocystis carinii pneumonia (PCP) are the most common diseases in HIV infected individuals (Ghate et al., 2009). These conditions are very prevalent and account for a considerable number of admissions to South African hospitals (Cichowitz et al., 2018; Long et al., 2016).

#### 2.3.1.1 Tuberculosis

Ten million people globally were affected by TB in 2018 (World Health Organization, 2019). In South Africa and the world, TB has been a leading cause of death (Massyn et al., 2020; Padayatchi , Daftary, Naidu, Naidoo and Pai, 2019). In SA, in 2017, 59.9% of TB cases had co-infection with HIV, the highest in the world (Padayatchi et al., 2019). The TB epidemic in South Africa is driven by the convergence of the HIV epidemic (Karim, Churhyard, Karim & Lawn, 2010). Newly diagnosed TB was the leading cause of hospital admissions in HIV infected individuals in South Africa and worldwide (Ford et al., 2016; Meintjes et al., 2015). Despite the use of widespread ART, the incidence of TB is still on the rise as compared to other opportunistic infections (Peer et al., 2019).

2.3.1.2 AIDS-defining illnesses

The Centre for Disease Control and Prevention classified 23 conditions as AIDS-defining illnesses in 1993 (Mocroft et al., 2009). These conditions are generally regarded as signalling advanced HIV infection. These conditions include oesophageal candida, extrapulmonary cryptococcosis, pneumocystis carinii pneumonia (PCP) and extrapulmonary tuberculosis (Castro et al., 1993). Globally, AIDS-defining illnesses account for a large proportion of admissions and deaths in HIV positive patients (Ford et al., 2015; Kim et al., 2013; Long et al., 2016). Badri, Maartens, Baker and Wood (2005) showed that patients with low CD4 cell counts, and not initiated on ART in South Africa were at a higher risk of developing AIDS-defining illnesses as compared to those on ART. Besides tuberculosis, cryptococcal meningitis, PCP and toxoplasmosis have shown the highest prevalence in patients with low CD4 cell counts (Fenner et al., 2013; Low et al., 2016).

The burden of fungal disease in South Africa is largely due to the impact of a large HIV infected population. CCM and PCP are the most prevalent fungal infections in the HIV infected population (Wills, Lawrence, Botsile, Tenforde & Jarvis, 2021). Despite the widespread use

of ART in Africa, the incidence of PCP in HIV infected individuals in patients with respiratory symptoms was 19% (Wills et al., 2021). The cost of PCP infection is high, due to a reduced life expectancy from diagnosis (39 months) and a lifetime cost of \$40 288 (Freedberg et al., 1998).

Since the introduction of ART, AIDS-defining illnesses have shown a significant reduction, particularly in incidents of PCP and Kaposi sarcoma (Ives, Gazzard & Easterbrook, 2001). A systematic review of autopsy findings in Sub-Saharan Africa showed a similar reduction in AIDS-defining illnesses like PCP in the post-ART era (Peer et al., 2019).

#### 2.3.2 NON-COMMUNICABLE DISEASES

Hypertension, dyslipidaemia, diabetes and cardiovascular disease are very prevalent amongst people living with HIV (Patel et al., 2018). Along with the above, the impact of HIV on renal failure and malignancies will be discussed below.



#### 2.3.2.1 Hypertension

Hypertension is a leading cause of hospitalization and death globally, and the relationship between metabolic abnormalities and HIV has been well described (Fahme, Bloomfield & Peck, 2018). Young adults with HIV infection have a higher risk of developing hypertension when compared to adults without HIV infection (Ryscavage, Still, Nyemba & Stafford, 2019). The mechanism for the development of hypertension in HIV infected individuals is multifactorial. ART induced endothelial dysfunction may be a significant contributor to hypertension in patients who are now living longer because of ART (Fahme et al., 2018; Nduka, Stranges, Sarki, Kimani & Uthman, 2016). The longer the duration of ART exposure, the higher the risk of developing hypertension (Baekken, Os, Sandvik & Oektedalen, 2008). HIV causes an increase in lipopolysaccharides and inflammation which causes arterial stiffness leading to hypertension (Fahme et al., 2018) These factors and the chronic immune activation despite viral suppression result in patients with HIV infection having an almost two-fold risk in cardiovascular disease as compared to HIV uninfected individuals (Temu et al., 2020). Osetinsky et al. (2019) observed the growing impact of hypertension in the HIV population and extended two rural HIV treatment centres to include monitoring and treatment of hypertension. This was in keeping with comprehensive primary health care delivery.

A multi-disease model can be integrated into existing infrastructure to anticipate future health needs (Osetinsky et al., 2019). The South African Department of Health piloted an integrated chronic disease management model at selected primary health clinics that showed an effect in controlling hypertension and HIV (Ameh et al., 2016).

#### 2.3.2.2 Diabetes

In patients with HIV, diabetes was more common in the post-ART era than in the pre-ART era. Diabetes is currently a significant reason for primary health care visits (Butt et al., 2004; Mash et al., 2012). Diabetes is an increasing concern in South Africa due to the complications that result in in-hospital care (Gouda et al., 2019). The incidence of diabetes increases with the rise in body mass index (BMI), irrespective of exposure to ART (Koethe, Grome, Jenkins, Spyros & Sterling, 2017). Butt et al. (2009) showed that hospitalizations for renal failure and CVD will increase due to an increase in the use of ART. This is due to the following factors: increased life expectancy because of ART; increased BMI associated with ART use and metabolic complications associated with ART use (Butt et al., 2004). The use of ART has also lead to other metabolic abnormalities trke dyslipidaemia and lipodystrophy (Noubissi, Katte & Sobngwi, 2018). Lipodystrophy secondary to ART has been associated with increased abdominal fat which has been associated with insulin resistance and the development of type 2 diabetes mellitus (Young, Critchley, Johnstone & Unwin, 2009).

**UNIVERSITY** of the

### 2.3.2.3 Cardiovascular disease and dyslipidaemia $\mathbf{APE}$

HIV infection, even in the presence of virologic suppression, is an independent risk factor for myocardial infarction and other CVD events (Freiberg et al., 2016; Womack et al., 2014). Cardiovascular disease has been linked to adverse effects on lipid profiles, platelet activation, inflammation, and endothelial function. These factors predispose to coronary artery disease and cerebrovascular disease (Koethe et al., 2017). Higher total cholesterol, low-density lipoprotein (LDL) and triglycerides, and lower high-density lipoprotein (HDL) are observed in obese HIV-infected patients as compared to HIV- uninfected people (Koethe et al., 2017). In patients with HIV infection, advanced immune senescence may also contribute to higher CVD despite the use of ART (Castilho et al., 2016). The development of CVD increases the demand for inpatient care for both HIV infected and non-infected individuals (Koethe et al., 2017).

#### 2.3.2.4 Renal Disease

An escalated burden of HIV associated end-stage renal disease is anticipated in Sub-Saharan Africa due to an increase in life expectancy of patients on ART, nephrotoxicity of ART and direct HIV associated nephropathy (Han, Naicker, Ramdial & Assounga, 2006; Naicker, 2013). Islam, Wu, Jansson and Wilson(2012) conducted a systemic review and meta-analysis of the relative risk of developing renal disease in patients with HIV infection and found that patients with advanced HIV and advanced age were more likely to have renal disease. The study also concluded that ART reduced the risk of renal disease. A 10-year review conducted in Cape Town showed a significant four-fold increase in renal failure in patients with HIV infection between 2000 to 2009 (Okpechi et al., 2011). Renal disease-related admission was noted by Long et al. (2016) to have generated the most expensive admission stays. This places a huge financial and resource strain on the public health system (Guaraldi et al., 2013).

### 2.3.2.5 Malignancies

AIDS-defining malignancies are decreasing due to the use of ART, but non-AIDS-related malignancies are rising (Patel et al., 2008; Shiels & Engels, 2017). In South Africa, Sitas et al. (1997) found that HIV-infected patients tend to have a higher incidence of malignancies linked to infective aetiology such as Kaposi sarcoma (KS). KS is an endothelial cell malignancy that is commonly associated with AIDS in Sub-Saharan Africa (Cesarman et al., 2019; Wagner, Ravi, Menter & Sood, 2017). Thomas (2001) and Sasco et al. (2010) made similar observations in sub-Saharan Africa (South Africa, Uganda and Zimbabwe) regarding the increased number of patients with KS.

A retrospective study at a tertiary centre in Johannesburg, South Africa, showed an increase in non-Hodgkin lymphoma in HIV infected individuals (Wiggill, Mantina, Willem, Perner & Stevens, 2011) similar to the findings of Patel et al. (2008) in the United States. High levels of HIV viremia 10 years prior to the diagnosis of malignancy or high viral loads at the time of diagnosis were most commonly associated with anal or Hodgkin's lymphoma (Riedel, Rositch & Redfield, 2015). A large observational study in the United States showed anal, vaginal, Hodgkin lymphoma, melanoma, liver, lung, colorectal and renal malignancy all showed a higher incidence in HIV infected individuals as compared to HIV negative individuals (Patel et al., 2008). These findings were confirmed in a Swiss HIV cohort that concluded that the ageing population was most likely the cause of the increase in non-AIDS-related malignancies

(Franceschi et al., 2010). A recent review of malignancies in Sub-Saharan Africa showed an increase in malignancy-related deaths due to non-HIV related malignancies compared to HIV related malignancies due to the increase in life expectancy amongst ART users (Chinula, Moses & Gopal, 2017).

#### 2.4 SUMMARY

Non-communicable diseases and HIV infection have been major contributors to inpatient care in South Africa. The use of widespread ART has affected the profile and pattern of patients who are admitted to hospitals. NCDs carry a large disability burden and premature mortality rate and therefore should be a focus for primary health care initiatives. The growing burden of diabetes, hypertension and renal failure have raised questions on prioritisation and integration of NCD and HIV management. The growing burden of multimorbidity in the South African peri-urban population needs a restructuring of the health model and policy intervention (Oni et al., 2015) in order to match the evolving patterns of HIV admissions.



UNIVERSITY of the WESTERN CAPE

#### **CHAPTER 3. METHODOLOGY**

#### **3.1 STUDY SETTING**

The iLembe District is located on the eastern coast of KwaZulu-Natal. With a growing population of 678 048 people, it is the smallest of all districts in KwaZulu-Natal (Cooperative Governance and Traditional Affairs, 2020). The iLembe District is plagued by high unemployment and high poverty rates (iLembe District Municipality, 2017). The district also has a higher prevalence rate of HIV infection when compared to the national average at 19.4% versus 14% (HSRC, 2019). The district failed to reach any of the 90-90-90 targets in 2017. According to the South African National HIV prevalence, incidence and behaviour and communication survey, 72.1% of people with HIV who infected people in the iLembe District are aware of their status (HSRC, 2019). This is below the expected 90% expected by the UNAIDS strategy. Amongst those who were HIV positive in the district, 82.7% were on ART (HSRC, 2019). The biggest improvement in the district from 2017 to 2018 was in the third 90 of the UNAIDS 90-90-90 strategies, where virological suppression rates improved from 80.8% to 91.5% (HSRC, 2019; Massyn et al., 2020).

General Justice Gizenga Mpanza Reginal Hospital (GJGMRH) in the iLembe region serves a community of over 650 000 people.

# UNIVERSITY of the ESIGN WESTERN CAPE

#### **3.2 STUDY DESIGN**

A retrospective cross-sectional analysis was conducted for all HIV positive admissions to the inpatient medical wards at GJGMRH. Retrospective record reviews allow the investigator to look at pre-recorded, patient-centred information to answer research questions and assess factors contributing to different outcomes of interest (Hess, 2004). The study identified a cohort of adults who are HIV positive and were admitted to the inpatient medical wards at GJGMRH during the period: 1 October 2019 to 31 December 2019. The study described their demographic characteristics and clinical profile. It also looked at reasons for admission and determined prevalence and patterns of comorbidities in HIV positive admitted patients.

The survey design allows for the assessment of patients that have been admitted during this study period (Hess, 2004). Information was collected at a cross-section which limited loss to

follow-up. This study design was ideal as a first step to generate further hypotheses relating to the research problem that could be studied in the future.

#### **3.3. STUDY POPULATION AND SAMPLING**

All consecutive admissions into the medical ward during the study period were selected for analysis. According to the Department of Internal Medicine GJGMRH statistics for 2019, the average admission per month is 450 patients; 150 of those admitted were HIV positive.

#### **3.3.1 INCLUSION CRITERIA**

All documented HIV positive adult patients (18 years and over) who were admitted to the medical wards at GJGMRH during the study period were included. The HIV status was verified by laboratory tests and hospital records. If no confirmatory HIV test result appeared in the laboratory results for the current or prior admission, the study investigator attempted to obtain the patient's hospital record. The hospital record was assessed to check if a confirmed HIV test result from current or previous visits were documented in the medical notes and results flow chart. If no evidence of HIV testing was found in the laboratory results or medical notes, then the HIV status was recorded as HIV-unknown, and the hospital record was not used. If the hospital file could not be located, the status remained classified as HIV-unknown. Thus, the HIV prevalence was calculated using both laboratory data and hospital record review. The hospital records of all confirmed HIV-infected adults (confirmed using the procedures described above) were obtained from the records department and then selected data was captured on a standardized study tool by the study investigator.

#### **3.3.2 EXCLUSION CRITERIA**

Any patient who was admitted to a non-medical ward, specifically surgical, orthopaedic, obstetrics/gynaecology and paediatric wards.

#### **3.3.3 SAMPLE SIZE CALCULATION**

A minimum of 272 patients was required to achieve a confidence level of 95%, with a 5% margin of error. This is based on an estimated study population at 1350 (3-month estimate of admissions) and an assumed HIV prevalence of 33% (estimate of HIV infected as per previous year statistics).

#### **3.4 DATA COLLECTION**

A pro-forma standardized study tool was developed to ensure ease of data extraction, coding for simplified analysis and gathered mainly closed-ended quantitative data (Appendix 1). A computerised database of admission records exists. However, the records are often incomplete. A pilot assessment determined the variables that could be collected that would ensure the highest level of complete data. Patients' hospital files were located/retrieved in the GJGMRH Records Department, and missing data was filled in. The following information was extracted for each participant:

- Demographic characteristics: age, gender, race;
- HIV clinical characteristics: HIV testing (whether newly diagnosed in this admission); ART treatment history: current treatment, need for ART, duration of ART;
- HIV Staging: WHO stage and clinical criteria for staging;
- Immunological indices: CD4 count and viral load;
- Primary diagnosis or reason for hospital admission: one primary and two secondary diagnoses could be recorded;
- Comorbidities: all co-morbidities were recorded;
- Duration of hospital stay

# 3.5 DATA ANALYSIS UNIVERSITY of the

The study investigator entered data into SPSS Version 23. Data quality and accuracy were checked by performing frequencies on categorical variables such as HIV status and by checking the ranges of continuous variables to identify outliers and those out of bounds, to eliminate and correct data capturing errors where possible. Data was first assessed to classify prevalence distribution, using descriptive statistics. Frequencies and percentages were calculated for categorical data and illustrated in tabular form.

Medians and interquartile ranges were used for data not amenable to the parametric description. Pearson's Chi-square test or Fisher's exact test was utilized for comparison between subgroups specifically, virologically suppressed versus unsuppressed; CD4 cell count: >200 vs <200; Age >40 vs <40 years. All *p*-values were 2-tailed and considered significant if below 0.05.

#### 3.6 VALIDITY AND RELIABILITY

The validity of the proposed study was enhanced by reducing measurement and selection bias, increasing reliability, and controlling variables (Quintão, Andrade & Almeida, 2020).

The study was designed to have high construct validity because the information that was collected was based and designed according to existing theory and knowledge with regards to HIV related admissions. It may lack in areas of content validity only because of the possibility of lack of information from the files given the retrospective nature of the study. To overcome this, the pilot assessment determined the variables that could be collected that would ensure the highest level of complete data.

To ensure the highest level of validity and reliability, this study was designed to ensure that appropriate methods of measurement and sampling are used. Many of the conditions were standardised so that the methods may be applied consistently.

Due to the nature of the above study, the results were accurately captured because it was taken from patient's medical records and NHLS information. Thus test-retest reliability was not a major issue because the information was fixed and defined. Selection bias was reduced as only patients who met the inclusion criteria were included. The researcher had no direct influence on the selection process because the study was retrospective. The study was over-sampled to overcome selection bias that may occur.

To minimize measurement bias, there was only one data collector, and the data was verified by the researcher. The laboratory results were taken from the NHLS database, which was calibrated and complied with SANAS accreditation (ISO 15189:2007).

All the data that was captured was verified and randomly checked by the researcher. This ensured accurate capturing of the data.

#### **3.7 ETHICS CONSIDERATIONS**

Ethical issues were minimized as this was a retrospective record review and there was no interaction with patients. Therefore, informed consent from the patients was not required, but permission from relevant regulating bodies was sought.

After approval of the research proposal by the UWC Senate Higher Degrees committee and ethics clearance from the UWC Biomedical Research Ethics Committee (BM20/10/11), an application for permission to use data sources was made to the National Health Research

http://etd.uwc.ac.za/

committee through their online application process. Permission to access hospital records was obtained via the hospital CEO at GJGMRH.

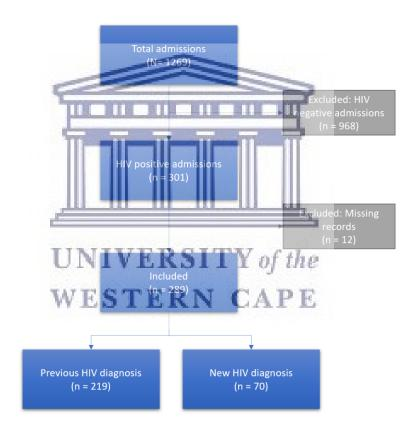
Each patient's folder was given a study number and the patient's name was not reflected thereafter. All identification was then reflected by the study number. The master key with the name and study number was kept by the principal investigator in the Department of Medicine's computer that was access controlled only by the head of department. This was an existing database. The various data copies were saved using passwords that are known only to the principal investigator.



#### **CHAPTER 4. RESULTS**

#### 4.1 REALIZATION OF SAMPLE SIZE

As illustrated in Figure 1, there was a total of 1 269 medical admissions from 1 October 2019 to 31 December 2019. Patients that were admitted more than once during the study period were assessed as separate cases. Although 301 cases fulfilled the study inclusion criteria, medical details could only be traced for 96.0% (n=289) of admissions. Twelve admissions were excluded due to missing hospital files and department summaries. The crude prevalence of HIV in medical wards at GJGMRH was 23.7% (301/1269).



*Figure 1: Breakdown of study participants admitted to the GJGMRH hospital during the period 1 October to 31 December 2019* 

# 4.2 SOCIODEMOGRAPHIC AND CLINICAL CHARACTERISTICS OF HIV PATIENTS AT ADMISSION

The median age of the patients was 38 years old with an IQR of 18. The sociodemographic and clinical characteristics of the study sample are shown in Table 1. Just over half of the participants were females (n=157; 52.6%), and most participants were Black South Africans (98.6%). Most patients (75.8%) knew their HIV status before admission.

	Total	Male	Female	<i>p</i> -value*
	n (%)	n (%)	n (%)	
Age in years				0.179
< 20	8 (2.8)	1 (0.7)	7 (4.6)	
20 - 29	57 (19.7)	23 (16.8)	34 (22.4)	
30 - 39	97 (33.6)	46 (33.6)	51 (33.6)	
40 – 49	61 (21.1)	35 (25.5)	26 (17.1)	
50 – 59	42 (14.5)	21 (15.3)	21 (13.8)	
60 and older	24 (8.3)	11 (8.0)	13 (8.6)	
Medical history				
Pre-existing HIV diagnosis	219 (75.8)	99 (72.3)	120 (78.9)	0.185
Hypertension	59 (20.4)	22 (16.1)	37 (24.3)	0.081
Established target organ injury	25 (42.4)	8 (36.4)	17 (45.9)	0.471
Diabetes Mellitus	23 (8.0)	15 (10.9)	8 (5.3)	0.075
Dyslipidemia UN	27 (9.3)	6 (4.4)	221 (13.8)	0.006
Chronic Kidney Disease	30 (10.4)	15 (10.9)	15 (9.9)	0.764
Cardiovascular Disease WE	16 (5.6)	5 (3.7) <b>P</b>	11 (7.2)	0.364
Malignancy	9 (3.1)	6 (4.4)	3 (2.1)	0.094
Previous Tuberculosis	92 (31.8)	43 (31.4)	49 (32.2)	0.877

*Table 1: Sociodemographic and clinical characteristics of HIV patients at admission to GJGMRH (N = 289)* 

\* Chi-square test for categorical data and one-way ANOVA for quantitative data

Hypertension was the most prevalent pre-existing condition (20%, n=59), followed by chronic kidney disease (10.4%, n=30), dyslipidaemia (9.3%, n=27), diabetes (8%, n=23) and cardiovascular disease (5.6%, n=16). Among those with hypertension, 42.2% (25/59) reported major end-organ damage (myocardial infarction, cerebrovascular accident or renal failure). Micro and/or macrovascular complications were present in more than half (52.2%, 12/23) of the patients with previously diagnosed diabetes mellitus.

Nine patients had an established diagnosis of malignancy at admission: three with non-Hodgkin's lymphoma, four with Kaposi's sarcoma and two with hepatocellular carcinoma.

Ninety-two patients (31.8%) had history of previous TB; of which 31.4% (n=43) among males and 32.2% (n=49) among females.

There was no statistically significant difference in the prevalence of hypertension (16.1% vs 24.3%; p=0.081), diabetes mellitus (10.9% vs 5.3%; p=0.075), chronic kidney disease (10.9% vs 9.9%; p=0.764), cardiovascular complications (3.7% vs 7.2%; p=0.364), and malignancies (4.4% vs 2.1%; p=0.094) between males and females. Females were significantly more likely to develop dyslipidaemia compared to males (13.8% vs. 4.4%; p=0.006).

#### 4.3 IMMUNOLOGICAL AND VIROLOGICAL PROFILE OF HIV PATIENTS

The immunological profile of admissions was compared by CD4 count in Table 2 since a low CD4 cell count is a poor predictor of disease progression (Goujard et al., 2006). Males (n=73; 57%) were more likely to have a CD4 cell count less than 200 cell/mm<sup>3</sup>; whilst females (n=97; 60.2%) were more likely to have a CD4 cell count higher than 200 cell/mm<sup>3</sup> (p=0.003).

Patients with lower CD4 cell counts stayed significantly longer in hospitals (Median 9 days vs 7 days; p=0.020). Patients with CD4 cell counts higher than 200 cells/mm<sup>3</sup> were more likely to have cardiovascular (n=47; 76.6%), uro-renal (n=91; 44.1%), respiratory (n=28; 17.4%), endocrine (n=28; 14.9%), or haematological (n=34; 21.1%) systems affected (Table 2).

Patients with a CD4 count less than 200 cell/mm<sup>3</sup> were more likely to be admitted for an infectious disease (p<0.0001) (Table 2). Tuberculosis was more likely in patients with a CD4 cell count less than 200 cells/mm<sup>3</sup> (n=87; 62.5%) (p<0.0001). The respiratory (n=27; 17.2%), neurological (n=12; 9.4%) and gastrointestinal (n=40; 30.5%) systems were more commonly affected in patients with a lower CD4 cell count.

	Total n (%)	CD4 cell count <200 n (%)	CD4 cell count ≥200 n (%)	p-value
TOTAL	289	128	161	
Age in years (Median)(IQR)	38 (18.5)	37 (13)	37 (18)	0.141
<20	8 (2.8)	1 (0.8)	7 (4.3)	
20 - 29	57 (19.7)	24 (18.8)	33 (20.5)	
30 – 39	97 (33.6)	52 (40.6)	45 (28.0)	
40 - 49	61 (21.1)	30 (23.4)	31 (19.3)	
50 - 59	42 (14.5)	15 (11.7)	27 (16.8)	
60 and older	24 (8.3)	6 (4.7)	18 (11.2)	
Gender				0.003
Male	137 (47.4)	73 (57.0)	64 (39.8)	
Female	152 (52.6)	55 (39.8)	97 (60.2)	
Median Length of stay (in days) (IQR)	7 (8)	9 (8)	7 (9)	0.020
Admission Reason				<0.0001
Non-communicable disease	103 (35.6)	16 (12.5)	87 (54.0)	
Communicable disease	186 (64.4)	112 (87.5)	74 (46.0)	
Non-communicable disease*	<u> </u>			
Cardiovascular	60 (18.7)	13 (10.2)	47 (76.6)	0.002
Uro-Renal system	7 F R 951 (43.6) m	60 (43.0)	91 (44.1)	0.029
Respiratory	36 (12.5)	8 (6.3)	28 (17.4)	0.004
Neoplastic WES'		<b>D T</b> 5 (3.9)	4 (2.5)	0.489
Hepatic and Gastrointestinal	9 (3.1)	5 (3.9)	4 (2.5)	0.489
Metabolic and Endocrine	32 (9.7)	4 (3.1)	28 (14.9)	0.003
Musculoskeletal	1 (0.3)	0 (0.0)	1 (0.3)	0.372
Haematological	87 (30.1)	53 (41.4)	34 (21.1)	<0.0001
Neurological	18 (6.2)	4 (3.1)	14 (8.7)	0.052
Social related±	26 (9.0)	9 (7.0)	17 (10.6)	0.298
Communicable disease*				
Tuberculosis (TB)	129 (41.9)	87 (62.5)	42 (25.4)	<0.0001
Uro-Renal	5 (1.7)	4 (3.1)	1 (0.6)	0.105
Respiratory	68 (21.8)	27 (17.2)	41 (25.5)	0.002
Neurological	15 (5.2)	12 (9.4)	3 (1.9)	0.004
Hepatic and gastrointestinal	59 (20.0)	40 (30.5)	19 (11.8)	<0.0001
Other sepsis	7 (2.4)	4 (3.1)	3 (1.9)	0.488

*Table 2: Immunological profile by sociodemographic and clinical characteristics of HIV inpatients at GJGMRH* 

\*Some patients had more than one type of NCD or CD

∞Chi-square test for categorical data and one-way ANOVA for quantitative data

 $\pm$  Parasuicide, substance abuse, herbal intoxication, abandoned in hospital.

Table 3 compares the different characteristics between admitted patients who were virologically suppressed (<1000 copies/mL) and those who were virologically unsuppressed ( $\geq$ 1000 copies/mL) (Fokam et al., 2019). Virologically suppressed patients have better long term outcomes as compared to virologically unsuppressed patients (Fox et al., 2012). Patients who were virologically suppressed were significantly more likely to be older (Median age 39.5 years; IQR 22) than patients who were unsuppressed (Median age 37 years; IQR 15; p<0.0001). Males were more likely to have an unsuppressed viral load than females (n=81 (55.9%) vs n=64 (44.1%); p=0.004).

Patients who were virologically unsuppressed tended to have longer in-hospital stays than those who were virologically suppressed (Median 8 days vs 7 days; p=0.116). Patients who were virologically suppressed on admission were more likely to be admitted for an NCD, whilst patients who were unsuppressed were more likely to be admitted for an infectious aetiology (n=66 (45.8%) vs n=108 (74.5%); p<0.0001).

Patients who were virologically suppressed were more likely to have a cardiovascular (n=45 (27.1%) vs n=15 (10.3%); p<0.0001) or respiratory disorder (n=29 (20.1%) vs n=7(4.8%); p<0.0001), as opposed to patients who were unsuppressed, who tended to have a haematological disorder (n=31(21.5%) vs n=56 (38.6%); p=0.002).

Tuberculosis (n=84 (53.8%) vs n=45 (29.9%); p<0.0001) was the most significant infectious aetiology for patients who were virologically unsuppressed. Neurological (n=12 (8.3%) vs n=3 (2.1%); p=0.018) and gastrointestinal systems (n=40 (26.9%) vs n=19 (13.2%); p=0.012) were significantly affected in patients with an unsuppressed viral load.

	Total	HIV Viral load		p-value
	-	Suppressed	Unsuppressed	
	n (%)	(n=144)	(n=145)	
		n (%)	n (%)	
Age in years (Median; IQR)	38 (8.5)	39.5 (22)	37 (15)	<0.0001
< 20	8 (2.8)	4 (2.8)	4 (2.8)	
20 - 29	57 (19.7)	23 (16.0)	34 (23.4)	
30 - 39	97 (33.6)	45 (31.3)	52 (35.9)	
40 - 49	61 (21.1)	22 (15.3)	39 (26.9)	
50 - 59	42 (14.5)	32 (22.2)	10 (6.9)	
60 and older	24 (8.3)	18 (12.5)	6 (4.1)	
Gender				0.004
Male	137 (47.4)	56 (38.9)	81 (55.9)	
Female	152 (52.6)	88 (61.1)	64 (44.1)	
Length of stay (Median;	7 (8)	7 (8)	8 (9)	0.116
IQR)				
Reason for Admission 🛛 🧲				<0.0001
Non-communicable disease	103 (35.6)	66 (45.8)	37 (25.5)	
Communicable disease	186 (64.4)	78 (54.2)	108 (74.5)	
Non-communicable disease*	103 (35.6)	66 (45.8)	37 (25.5)	
Cardiovascular	60 (18.7)	45 (27.1)	15 (10.3)	<0.0001
Uro-Renal system	151 (43.6)	79 (43.1)	72 (44.1)	0.109
Respiratory	36 (12.5)	29 (20.1)	7 (4.8)	<0.0001
Neoplastic	9 (3.1)	6 (4.2)	3 (2.1)	0.305
Hepatic and Gastrointestinal	9 (3.1)	4 (2.8)	5 (3.4)	0.743
Metabolic and Endocrine	32 (9.7) L	22 (13.2) 0	<b>the</b> 10 (6.2)	0.127
Musculoskeletal	1 (0.3)	1 (0.7)	0 (0.0)	0.315
Haematological	87 (30.1)	31 (21.5)	56 (38.6)	0.002
Neurological	18 (6.2)	8 (5.6)	10 (6.9)	0.637
Social related±	26 (9.0)	10 (6.9)	16 (11.0)	0.224
Communicable disease*				
Tuberculosis	129 (41.9)	45 (29.9)	84 (53.8)	<0.0001
Uro-Renal	5 (1.7)	3 (2.1)	2 (1.4)	0.646
Respiratory	68 (21.8)	42 (27.1)	26 (16.6)	0.095
Neurological	15 (5.2)	3 (2.1)	12 (8.3)	0.018
Hepatic and gastrointestinal	59 (20.0)	19 (13.2)	40 (26.9)	0.012
Other sepsis	7 (2.4)	4 (2.8)	3 (2.1)	0.695

*Table 3: Virological profile by sociodemographic and clinical characteristics of HIV inpatients at GJGMRH* (*N*=289)

\*Some patients had more than one type of NCD or CD

Chi-square test for categorical data and one-way ANOVA for quantitative data

 $\pm$  Parasuicide, substance abuse, herbal intoxication, abandoned in hospital.

Table 4 compares GJGMRH 90-90-90 targets with district and WHO targets. The 90-90-90 targets for the study population were not achieved (Table 4). Admissions to the hospital showed that 75.6% of people with HIV infection knew their status. This was better than the district levels of 72.1%. Of those patients admitted to GJGMRH that were aware of their HIV status, 76.7% of admissions had been on sustained ART but only 65.8% had reached virological suppression.

	Known HIV	On ART	Virally
	status		suppressed
WHO/UNAIDS <sup>+</sup> Targets	90%	90%	90%
South Africa <sup>*</sup>	92%	75%	92%
KwaZulu-Natal <sup>&amp;</sup>	95%	77%	95%
iLembe District #	72.1%	82.7%	91.5%
GJGMRH	75.6%	76.7%	65.8%
+ (UNAIDS, 2014) * (UNAIDS, 2019) & (Pillay & Johnson, 2021)			
<ul> <li># (Human Science Research Council, 2019)</li> <li>4.4 COMPARISON OF NEW 4</li> </ul>		NON-COMMU	NICABLE
DISEASE			

#### Table 4: Report on 90-90-90 targets at GJGMRH vs district

Hypertension (34.6% vs 9.3%; p<0.0001), diabetes mellitus (15.7% vs 1.9%; p<0.0001) and dyslipidaemia (15.0% vs 4.9%; p=0.004) were significantly more common pre-existing conditions in patients older than 40 years compared to patients younger than 40 years old (Table 5). Uro-renal (n=86; 52.8%) and endocrinopathies (n=26; 16.7%) were the main reason for new NCD admissions in patients over the 40 years (p<0.0001). Older patients developed acute kidney injury more than younger patients (33.9% vs 8.7%; p<0.0001) as a new NCD.

In patients younger than 40 years, hypertension (30.1% vs 10.2%; p<0.0001) and chronic kidney disease (21.4% vs 2.7%; p<0.0001) was more prevalent as new NCD admissions than in older patients over 40 years. Diabetes mellitus (10.7% vs 3.2%; p=0.010) and dyslipidaemia (5.8% vs 1.1%; p=0.018) were significantly more common as new NCD presentations in younger patients than older patients.

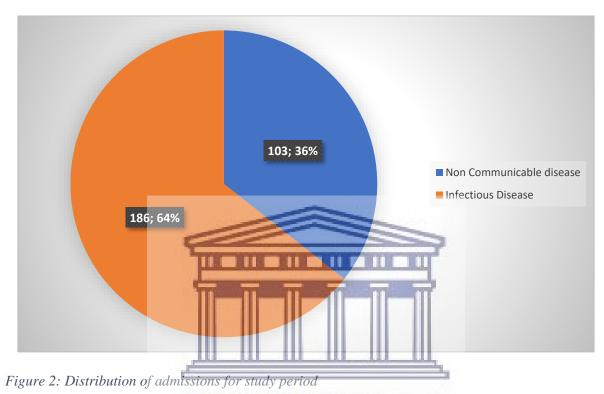
		Α	ge		
NCD conditions	Total	Under 40	40 years	<i>p</i> -value	
	n (%)	years	and older		
		n (%)	n (%)		
Pre-existing NCD					
Hypertension	59 (20.4)	15 (9.3)	44 (34.6)	<0.0001	
Diabetes Mellitus	23 (8.0)	3 (1.9)	20 (15.7)	<0.0001	
Dyslipidaemia	27 (9.3)	8 (4.9)	19 (15.0)	0.004	
Renal Failure	30 (10.4)	12 (7.4)	18 (14.2)	0.061	
Cardiovascular Disease	16 (5.6)	6 (3.8)	10 (3.4)	0.306	
Malignancy	9 (3.1)	4 (2.5)	5 (3.9)	0.476	
New NCD diagnosis					
Uro-Renal system	151 (43.6)	65 (36.4)	86 (52.8)	<0.0001	
- Acute kidney injury	72 (24.9)	9 (8.7)	63 (33.9)	<0.0001	
- Hypertension	51 (17.3)	32 (30.1)	19 (10.2)	<0.0001	
- Chronic Kidney disease	27 (9.3)	22 (21.4)	5 (2.7)	<0.0001	
- Prostatomegaly	1 (0.3)	1 (1.0)	0 (0.0)	0.178	
Metabolic and Endocrine	32 (9.7)	6 (2.8)	26 (16.7)	<0.0001	
- Diabetes mellitus	17 (5.9)	11 (10.7)	6 (3.2)	0.010	
- Dyslipidemia	8 (2.8)	6 (5.8)	2(1.1)	0.018	
- Hypothyroidism	4 (1.4)	2 (1.9)	2 (1.1)	0.546	
- Diabetic ketoacidosis	3 (1.0)	3 (2.9)	0 (0.0)	0.019	
Cardiovascular Disease	60 (18.7)	32 (17.9)	28 (19.7)	0.911	
Malignancy	9 (3.1)	4 (2.5)	5 (3.9)	0.476	
Respiratory	36 (12.5)	20 (12.3)	16 (12.6)	0.949	
Hepatic and Gastrointestinal	9 (3.1)	5 (3.1)	4 (3.1)	0.976	
Musculoskeletal	1 (0.3)	0 (0.0)	1(0.8)	0.258	
Haematological <sup>+</sup>	87 (30.1)	54 (33.3)	33 (26.0)	0.176	
Neurological <sup>#</sup>	18 (6.2)	8 (4.9)	10 (7.9)	0.305	
Social related*	26 (9.0)	19 (11.7)	7 (5.5)	0.067	

Table 5: Prevalence of pre-existing NCDs and newly NCD diagnosed in HIV infected patients admitted to GJGMRH according to age

+ Haematological - diseases include deep vein thrombosis; anaemia
# Neurological - diseases include epilepsy, delirium, meningitis, cerebral toxoplasmosis, neurocysticercosis
\* Social related - Parasuicide, Substance abuse, herbal intoxication, abandoned in hospital.

#### 4.5 REASONS FOR ADMISSIONS

Infectious diseases were the most common reasons for admission (n=186, 64%); with NCD admissions at 36% (n=103) (Figure 2).



# UNIVERSITY of the

Figures 3 and 4 illustrate the breakdown of admissions between NCDs and infectious aetiology. Uro-renal, (n=151; 35%), haematological (n=87; 20%) and cardiovascular disease (n=60; 14%) were the main contributors to NCD admissions. Tuberculosis (n=129; 46%) was the main aetiology of infectious admissions.

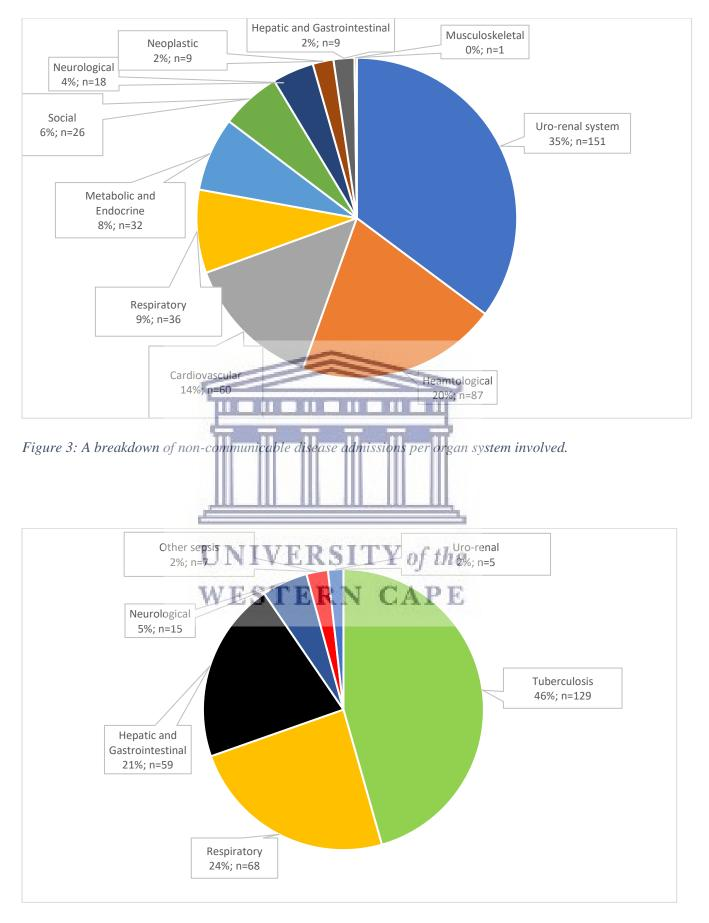


Figure 4: A breakdown of infectious disease admissions by organ system/aetiology

Table 6 shows the descriptive characteristics between patients admitted with NCD versus infectious aetiology. Patients admitted with NCDs were slightly older (median age 38 years; IQR 18) than patients admitted with infectious diseases (median age 37 years; IQR 14); although there was no statistical significance between both groups (p=0.102). There was also no statistical significance between the genders and the reason for admission (p=0.235).

Patients who were admitted with an NCD were more likely to have a prior history of an NCD than those who were admitted for an infectious cause. Hypertension (35.9% vs 11.8%; p<0.0001), diabetes mellitus (14.6% vs 4.3%; p=0.002), dyslipidaemia (19.4% vs 3.8%; p<0.0001), renal failure (23.3% vs 3.2%; p<0.0001) and malignancies (35.9% vs 11.8%; p<0.0001) were significant prior NCDs in the NCD cohort compared to the infective cause/aetiology cohort.

Of the 219 (75.8%) patients admitted with a known HIV status, 23.3% (n=53) had defaulted on treatment. The median viral load of patients admitted for an NCD were significantly lower than those admitted for an infectious disease (33,043 vs 142,870 copies/mm<sup>3</sup>; p=0.037). Patients admitted for NCDs had higher CD4 cell counts than patients with an infectious reason for admission (477 vs 239 cells/mm<sup>3</sup>; p<0.0001). The lower the CD4 count, admission was more likely related to an infectious aetiology.

Patients with NCD reasons for admission were more likely to have WHO clinical stage 2 (n=46; 44.7% vs n=28; 15.1%) in contrast to stage 3 (n=30; 29.1% vs n=94; 50.5%) in infectious disease (p<0.0001). Of the 70 patients with WHO stage 4 disease, 64 patients (34.4%) were admitted for an infectious aetiology. No patients with WHO stage 1 disease were admitted for an infectious cause.

Patients admitted for NCDs had a significantly shorter duration of admission than patients admitted for an infectious cause (Median 6.5 days vs. 9 days; p=0.037).

Characteristics	Total	NCD	CD	p-value
	N=289	n=103	n=186	-
Age in years (Median; IQR)	38 (18.5)	38 (18)	37 (14)	0.102
Gender				0.235
Male	137 (47.4)	44 (42.7)	93 (50.0)	
Female	152 (52.6)	59 (57.3)	93 (50.0)	
Pre-existing medical illness				
Hypertension	59 (20.4)	37 (35.9)	22 (11.8)	<0.0001
Diabetes Mellitus	23 (8.0)	15 (14.6)	8 (4.3)	0.002
Dyslipidaemia	27 (9.3)	20 (19.4)	7 (3.8)	<0.0001
Renal Failure	30 (10.4)	24 (23.3)	6 (3.2)	<0.0001
Malignancy	9 (3.1)	6 (5.8)	3 (1.6)	0.048
HIV staging				
HIV Viral load (Mean; ±SD)	108839 (356636)	33043 (133550)	142870 (415911)	0.037
CD 4 Cell Count (Mean; ±SD)	323.67 (369.5)	476.62 (289.1)	238.98 (382.4)	<0.0001
WHO clinical stage (Mean;	2.84 (0.87)	2.20 (0.83)	3.19 (0.68)	<0.0001
±SD)				
WHO Clinical stage category				<0.0001
WHO Clinical stage 1	21 (7.3)	21 (20.4)	0 (0.0)	
WHO Clinical stage 2	74 (25.6)	46 (44.7)	28 (15.1)	
WHO Clinical stage 3	124 (42.9)	30 (29.1)	94 (50.5)	
WHO Clinical stage 4	70 (24.2)	6 (5.8)	64 (34.4)	
Length of stay in days	7 (8)	6.5 (8)	9 (8)	0.037
Median (IQR)				
Chi-square test for categorical data and one	e-way ANO <mark>V</mark> A for quanti	tative data		
TIM	JIVEDSI	TV of the		
UI	VIVERSI	<b>II</b> of the		
****				
W	ESTERN	GAPE		

*Table 6: Demographic characteristics of study population according to NCD vs infectious cause for admission* 

#### 4.6 CLINICAL PRESENTATION OF PATIENTS ADMITTED TO HOSPITAL

Figure 5 gives a graphical comparison of a clinical presentation of NCD vs infectious/communicable disease (CD). Cough, diarrhoea and vomiting were more likely associated with patients admitted for an infectious aetiology (p<0.0001) whereas chest pain, body swelling, and symptoms of hyperglycaemia were associated with NCD admissions (p<0.0001).

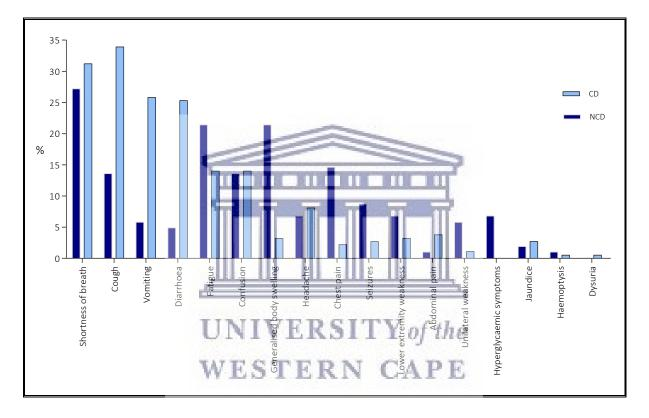


Figure 5: Comparison of presenting symptoms in NCD vs infective admissions

## **4.7 SUMMARY OF RESULTS**

There were 1 269 admissions during the study period. Although 301 cases fulfilled the study inclusion criteria, medical details could only be traced for 96.0% (n=289) of admissions The median age of participating patients was 38 years (IQR =18.5). Of the total patients, 219 (75.8%) were known to have HIV infection before admission; 76.7% (n=168) were on ART, and 65.8% (n=144) were virally suppressed. Hypertension was the highest prevalent condition (20%, n=59), followed by chronic kidney disease (10.4%, n=30), dyslipidaemia (9.3%, n=27), diabetes (8%, n=23) and cardiovascular disease (5.6%, n=16). Nine patients had an established

diagnosis of malignancy at admission. Just under a third (31.8%; n=92) of participants reported a history of TB.

Patients with higher CD4 cell counts were more likely to be admitted for an NCD than patients with a lower CD4 cell count. Patients admitted with an NCD were more likely to be classified at WHO clinical stage 2; while patients admitted with infectious diseases were WHO stage 3 and stage 4 diseases. Uro-renal and endocrinopathies were the main reasons for new NCD admissions in participants over the age of 40 years. Patients admitted with a new or existing NCD had a significantly shorter in hospital stay than patients admitted for an infectious cause (Median: 6.5 vs 9 days; p=0.037).



# **CHAPTER 5. DISCUSSION**

#### 5.1 CHARACTERISTICS OF HIV PATIENTS ADMITTED TO HOSPITAL

In our study, there was no statistically significant difference in the prevalence of hospital admissions between females and males (52.6% vs. 47.4%, respectively). Generally, females in Southern Africa have a 2.5 times more likely chance of having HIV infection compared to males (UNAIDS, 2020). Meintjes et al. (2015) found a higher prevalence of female HIV inpatients (n=338; 57.8%) in their study in a district hospital in the Western Cape. This may be due to the difference in health-seeking behaviours of males and females.

In this study, males (n=73; 57%) were more likely to have a CD4 cell count less than 200 cell/mm<sup>3</sup>; whilst females (n=97; 60.2%) were more likely to have a CD4 cell count higher than 200 cell/mm<sup>3</sup> (p=0.003). This suggests males seek HIV treatment at more advanced stages of HIV infection than females or when they become symptomatic. Females may routinely test during pregnancy or as part of family planning and be otherwise asymptomatic. Studies confirmed that females tend to have higher CD4 cell counts than males at the initiation of ART and at the time of presentation of illness (Loupa et al., 2006; Means et al., 2016; Prins et al., 1999).

Patients in the study were on average older (38 years old) than described by Meintjes et al. (2015) (Median 35.3 years). This variation may be due to improvement in ART coverage over the 6 years between both studies. Multiple studies have shown a similar age group for PLWH who were admitted into hospital (Álvarez et al., 2017; Crowell et al., 2016; Lakoh et al., 2019; Raberahona et al., 2018); thus showing little significance in the age of admitted patients with HIV infection.

#### 5.2 REPORT ON 90-90-90 TARGETS

This study reports that only 75.8% of HIV patients knew their status upon admission to the hospital. This is below UNAIDS' target of 90%, but higher than the 72.1% reported in the iLembe District (HSRC, 2019). The provincial and national uptake of HIV testing was 95% and 92%. This reflects a success in the national testing campaigns which may not be successful at district levels.

The key of the first 90 target is a move to an active approach to ending HIV by 2030 (UNAIDS, 2014). With more people knowing their HIV status, there is a move from morbidity and mortality gains to therapeutic and preventative benefits of ART (UNAIDS, 2014). Knowledge of HIV status has been consistently increasing in Southern Africa since 2000 and is currently 84% in the region (Giguère et al., 2021). This is due to effective and efficient HIV testing programs, like the South African universal test and treat program (Bessong et al., 2021). In 2016 the South African Department of Health introduced the National HIV Testing Service policy which focussed on patient-initiated counselling and testing and client-initiated counselling and testing. This goal of the policy was to timeously identify PLWH through testing services and effectively link them to appropriate care and treatment (South African National Department of Health, 2016). By achieving the first 90-90-90 target South Africa has shown the success of an effective testing campaign.

Our study showed that 76.7% of inpatients were on ART, which is less than the expected target of 90% (UNAIDS, 2014). According to the 2017 South African National HIV Prevalence, Incidence, Behaviour and Communication Survey, the iLembe District had an ART sustained rate of 82.7%, whilst and KZN and national rates were 77% and 75% respectively (HSRC, 2019; Pillay & Johnson, 2021; UNAIDS, 2019).

The second 90-90-90 indicator gives an impression of linkage to ART amongst those that test positive for HIV (Marinda et al., 2020). The inpatient sustained ART rate may be understandably lower than the district rate. This reflects the positive effect that ART usage has on viral load suppression and better health and reduced hospitalizations.

Virological suppression was observed as 65.8% of the study population that was on ART at the time of admission to GJGMRH. Virological suppression is an indicator of the success of the ART role out program. The iLembe District had achieved virological suppression in 91.5% of patients according to the 2017 South African National HIV Prevalence, Incidence, Behaviour and Communication Survey (HSRC, 2019). National and provincial rates of virological suppression were 92% and 95% respectively. A total of 186 (64.4%) admissions in the cohort were for infectious diseases. The impaired immunological state (low CD4 cell count and unsuppressed viral load) predisposes patients to infectious diseases.

South Africa has difficulty in reaching the 90-90-90 targets, particularly in the 15 to 24-year old population (Lake et al., 2019). This may be for multiple reasons. Poor uptake of testing in

http://etd.uwc.ac.za/

the communities, poor linkage of care to health systems and poor adherence to therapy are the key factors that hamper achieving the 90-90-90 targets. Poverty, limited access to viral load testing, lack of support services, privacy and stigma are amongst the other reasons for failure in achieving the 90-90-90 targets. The rate of defaulting ART in our study population was 23.3% (n=51) (data not shown). This reflects the poor knowledge of the importance of ART in the community. Distance from health facilities, limited food sources, mental health, discordant relationships, patients whose partner's HIV status was unknown or not tested and patients who fear stigma were the main reasons for defaulting ART in Southern Africa (Asefa et al., 2013).

#### 5.3 REASONS FOR HOSPITAL ADMISSIONS OF PEOPLE WITH HIV

In KwaZulu-Natal, the incidence of tuberculosis according to the 2019/20 Annual Report was 442 per 100 000 and the national incidence of TB was 615 per 100 000 (KwaZulu Natal Department of Health, 2020; World Health Organization, 2019). Tuberculosis was the most prevalent infectious disease present in the HIV inpatient population (41.9%).

In the current study, infectious diseases were the most common reasons for admissions (64%), compared to 36% for new NCDs. Meintjes et al. (2015) reported a much lower prevalence of new NCD (3.8%) when compared to our study (36%). The higher NCD prevalence (36%) in our population may be attributed to the older age of our study sample. Our study showed that the most prevalent newly diagnosed NCDs among HIV inpatients were hypertension (37%), chronic kidney disease (10.4%), dyslipidaemia (9.3%) and diabetes (8.3%).

WHO estimates the prevalence of hypertension, dyslipidaemia and diabetes in South Africa at 42%, 32% and 11% respectively (WHO, 2018). Compared to our findings, Van Heerden et al. (2017) reported the prevalence of hypertension at 33.3% (vs 20%), dyslipidaemia 20% (vs 9.4%) and diabetes 3.9% (vs 8%) in a rural KZN community. Our study also showed a lower prevalence of hypertension, chronic kidney disease, dyslipidemia and diabetes compared to the national estimates (WHO, 2018).

Patients admitted for NCDs had a significantly shorter duration of admission than patients admitted for an infectious cause (Median 6.5 days vs. 9 days; p=0.037). These findings were similar to the findings of Long et al. (2016).

#### **5.4 HIV COMORBIDITIES**

Our study found the prevalence of hypertension in our sample to be 37%. The South Africa Demographic and Health Survey (SADHS) 2016 found hypertension to be 44% in males and 46% in females in the general population. Globally, 35% of PLWH on ART have hypertension (Fahme et al., 2018). Hypertension in Africa is a growing problem amongst the older population, and with the extended life expectancy because of ART, the prevalence of hypertension is expected to increase (Lloyd-Sherlock et al., 2014; Manne-Goehler et al., 2017). A large prospective study (n=77 696) of South Africans found that 22% of patients were hypertensive at the initiation of ART while a further 13% developed hypertension while on ART (Brennan et al., 2018). This study closely resembles our findings.

Chronic kidney disease (CKD) had a prevalence of 10.4% in our study population. South African CKD estimates range between 6% to 17% (Jardine & Davids, 2020). HIV associated CKD accounted for 27.6% of all causes of CKD in South Africa (Halle et al., 2019). Tenofovir, a backbone of first-line ART, is associated with a 1-2% prevalence of nephrotoxicity (Islam et al., 2012; Seo et al., 2020). Madala, Thusi, Assounga and Naicker (2014) conducted a study in Northern KwaZulu-Natal, 100km from GJGMRH in 2011, and found the prevalence of HIV in patients with CKD was 28.5%. Our study had a lower prevalence of CKD as compared to the study by Madala et al. (2014) because our study period was considerably shorter at 3 months as compared to 36 months.

Dyslipidaemia was present in 9.3% of patients admitted with HIV at GJGMRH. The prevalence of dyslipidemia in Africa is estimated between 13% to 70% (Husain et al., 2017). Dyslipidemia in PLWH is common in both ART naïve and treated patients in Southern Africa (Dave et al., 2016). South African estimates of dyslipidemia prevalence in PLWH is 32.2% (Husain et al., 2017).

HIV-infected persons in South Africa showed an increased risk of dysglycaemia prevalence (impaired fasting glucose, impaired glucose tolerance, or diabetes) (Levitt et al., 2016). African estimates for diabetes prevalence in PLWH ranges from 2.1% to 26.5% (Husain et al., 2017). A systematic review and meta-analysis by Prioreschi et al. (2017) showed an incidence of diabetes in PWLH of 17.4% in Africa. Diabetes in our study had a prevalence of 8.3% (n=24). The reason for the lower prevalence in our settings may be multifactorial.

#### 5.5 REASON FOR LOWER PREVALENCE OF NCD IN STUDY POPULATION

Our study had a lower prevalence of NCDs as compared to national and international studies (Frigati, et al., 2015; Maimela et al., 2016; Miszkurka et al., 2012). This could be due to the reasons described below. In our study there was a fairly even distribution between males (n=137; 47.4%) and females (n=152; 52.6%). In large African and South African studies, females tend to be over-represented (Maimela et al., 2016; Meintjes et al., 2015; Miszkurka et al., 2012; Van Heerden et al., 2017). Females also tend to have higher levels of NCDs than males (Miszkurka et al., 2012). The fairly even spread of the gender in this study may have resulted in a low prevalence of NCDs. Females tend to have more postive health seeking behaviours than males; while men are more likely to present with severe illness compared to females (Edwards, 2016). Given that the study is hospital based, the even distribution may be attributed to these factors.

Patients with NCDs with lower socioeconomic status were associated with shorter life expectancies and more disabilities (Stringhini et al., 2018). Low socioeconomic status has been associated with an increase in NCDs (Allen et al., 2017; Hosseinpoor et al., 2012; Schneider, Bradshaw, Steyn, Norman & Laubscher, 2009; Stringhini et al., 2018).

The primary NCDs associated with low-income households were related to smoking and alcohol use as compared to high-income households that had predominantly diabetes and metabolic complications (Allen et al., 2017; Schneider et al., 2009). Schneider et al. (2009) concluded that within the South African context, lifestyle illness and NCDs are prevalent amongst the poor and the treatment for chronic disease is lacking. Our study is set in a periurban hospital that largely services a low socioeconomic community. The study design looked largely at the medically related illness (e.g hypertension, CKD, diabetes and dyslipidemia) amongst PLWH, and not specifically related to smoking and alcohol use. This information could not be obtained from the records that were assessed. The study also looked at the prevalence of NCDs in the PLWH population without access to private health care. This may again skew the true prevalence of NCDs in the HIV population in the drainage area of the hospital and not on NCDs in all patients admitted.

The prevalence of undiagnosed NCDs in South Africa is significant, especially for hypertension (Govindasamy et al., 2013; Rheeder et al., 2017). Internationally, approximately 50-62% of diabetes is undiagnosed in low- and middle-income countries (Pheiffer et al., 2018). During screening programs done as part of research studies, the prevalence of undiagnosed

hypertension in KwaZulu-Natal ranged from 32% to 58.1% and for diabetes it ranged from 0.8% to 9% (Govindasamy et al., 2013; Kushitor et al., 2021). Achwoka et al. (2019) assessed the prevalence of NCDs in sub-Saharan Africa at 11.5% in PWLH. The study, however, concluded that the NCD burden may be underestimated because of a reduction in health-seeking behaviour by PLWH. Kachimanga et al. (2017) showed that with a well-planned screening program for NCDs, there can be an increase in the number of patients diagnosed with NCDs. In their study, Kachimanga et al. (2017) showed a three-fold increase in the diagnosis of hypertension and diabetes by implementing a screening program at existing health facilities including HIV clinics. Kachimanga et al. (2017) and Achwoka et al. (2019) both emphasise the importance of properly structured screening programs for NCDs within existing HIV care and treatment centres. The KZN Department of Health is committed to screening for NCDs at all health facilities, but community screening is still lacking (KZN Provincial Health Summit, 2011). The low levels of screening in KZN may be the reason that index presentations to the hospital may be for a complication of an NCD, rather than the primary aetiology.

Healthcare workers and patients in developing countries have a disadvantage because of the lack of access to information (Pakenham-Walsh & Bukachi, 2009). This leads to a reduced understanding of the diagnosis and management of NCDs. A study in Uganda by Musoke et al. (2021) showed that healthcare workers had little knowledge on NCDs although more than half were responsible for NCD activities. The same study also found that patients confidence in healthcare workers treating NCDs were low and therefore rarely consulted them (Musoke et al., 2021). Locally, in the Western Cape, Onagbiye et al. (2020), found that healthcare workers with low educational levels had poor knowledge of NCDs risk factors. The lack of knowledge on NCDs diagnosis by HCWs may contribute to the lower levels of NCDs in the study population.

South Africa has a history of poor record-keeping and data collection (Mphatswe et al., 2012). In a study in KZN by Garrib et al. (2008), data collection was 2.5% incomplete and 25% was inaccurate. The inaccuracy of data collection could be responsible for the lower prevalence of NCDs in our study population (Haque et al., 2005).

There is under-utilization of health care facilities in South Africa due to low expectations for consistent and high-quality care. There is also a general mistrust in the medical system in South Africa (Ibanez-Gonzalez et al., 2014). Availability and affordability were other barriers to

healthcare utilization, especially amongst females (Department of Health & South African Medical Research Council, 2007). These factors may account for the lower levels of NCDs in our population due to patients not attending healthcare facilities.

# 5.6 IMMUNOLOGICAL AND VIROLOGICAL PROFILE OF HOSPITAL INPATIENTS WITH HIV

The CD4 cell count is a significant marker of the immunological health of a person's immune system. In PLWH, a CD4 cell count that is lower than 200 cells/mm<sup>3</sup> is associated with a higher incidence of opportunistic infections. This is highlighted in our study which showed a significant relationship between a low CD4 cell count and an infectious disease.

There is a paucity of studies on the relationship between CD4 cell count and NCDs. A Kenyan study by Achwoka et al. (2019) showed no relationship between CD4 cell counts and NCDs. A Brazilian study, however, did show that a low CD4 nadir (<100cells/mm<sup>3</sup>) was associated with multimorbidity especially dyslipidaemia (Castilho et al., 2019). Our study has shown that patients with a CD4 cell count of more than 200 cells/mm<sup>3</sup> were more likely to be admitted with an NCD (n=87; 54% p<0.0001). This is a significant finding that shows the relationship between a failing immune system and infectious aetiology.

An HIV viral load is a measure of HIV genetic particles within a patient's blood. The aim of ART is to reduce the HIV viral load to undetectable levels. An undetectable viral load is a marker of therapeutic success. If a patient's viral load is still detectable while on ART, non-compliance or treatment failure are the main considerations. Study patients admitted with infectious diseases were more likely to have an unsuppressed viral load (n=108 vs n=78; p<0.0001) than patients with a suppressed viral load. Slightly over half of the patients with unsuppressed viral loads were diagnosed with tuberculosis (53.8%). Fenner et al. (2017) had similar findings in a South African study, which showed that ongoing viral load replication was an independent risk factor for the development of tuberculosis.

George, McGrath and Oni (2019) also showed no association between NCDs and an unsuppressed HIV viral load in their study in the Western Cape. In our study, however, we were able to show a significant relationship between NCDs and a suppressed viral load as compared to unsuppressed viral loads (n=66 (45.8) vs 37 (25.5%); p<0.0001). This could indicate future growth in NCDs as we achieve 90-90-90 targets.

http://etd.uwc.ac.za/

International trends have shown a decline in the length of stay over the last 20 years due to widespread ART usage (Coelho, Ribeiro, Veloso, Grinzstejn & Luz, 2017; Falana et al., 2018; Shaaban & Martins, 2019). Long et al. (2016) assessed the length of stay (LOS) of HIV infected patients at a Johannesburg hospital. They found that patients with HIV infection had an average length of stay of 9.3 days as compared to 7.3 days for people without HIV infection. Our study showed that PLWH tended to have a longer length of stay if the CD4 cell count was lower (median 9 days) and were virologically unsuppressed (median 8 days).

## 5.7 WHO CLINICAL STAGING OF INPATIENTS ADMITTED TO GJGMRH

WHO clinical stage was a good predictor of the reason for admission. Patients who were clinically Stage 1 or 2, normally considered to be healthier, tended to be admitted for NCDs rather than infectious diseases (Stage 1: n=21 vs n=0; p<0.0001 and Stage 2: n=46 vs n=28; p<0.0001). Patients who were clinically Stage 3 and 4 were more likely to be admitted for infectious diseases than NCD, namely tuberculosis (Stage 3: n=94 vs n=30; p<0.0001 and Stage 4: n=64 vs n=6; p<0.0001). This indicates that clinical staging is a good marker to determine whether a patient has an NCD or infectious aetiology.

5.8 LIMITATIONS OF THE STUDY ERSITY of the

The study only considered medical records for patients admitted within the period of three months due to time constraints (1<sup>st</sup> October to 31<sup>st</sup> December 2019). The study was self-funded and had no sponsorships. The seasonal variations encountered in hospital admissions will not be captured in this snapshot assessment because of the short duration of the study. The annual spike in influenza infection was not captured, which could have resulted in lower infectious disease admissions.

Twelve patients' records (4%) could not be retrieved and resulted in their exclusion from the study.

The study period was prior to the first South African COVID-19 case, thus minimising the effect of the pandemic on the study population.

The study relied on patient records that were made by different clinicians during the study period. This may of lead to inconsistencies in the reporting style, and may therefore, affect the outcomes of the study. These inconsistencies may be minimal due to all medical reports being reviewed by a senior physician before being placed in the patient's file.



# **CHAPTER 6. CONCLUSIONS AND RECOMMENDATIONS**

#### **6.1 CONCLUSIONS**

This study aimed to highlight the prevalence and patterns of NCDs in patients living with HIV who are admitted to hospital. Hypertension, diabetes, dyslipidaemia, and chronic kidney disease were the most common NCDs. Our study confirms the high prevalence of NCD comorbidities in the HIV population that is virologically suppressed; albeit at a younger age than the general population. This points to the premature aging effect that HIV infection has, and that the future of HIV treatment programs should integrate NCD care in the HIV care package for treatment experienced patients in addition to ongoing adherence support and keeping ART patients engaged in care.

Infectious aetiologies, like tuberculosis, were more common in patients with a CD4 cell count of less than 200 cells/mm and/or patients who were virologically unsuppressed. A failure to achieve the 90-90-90 targets will perpetuate the ever-growing TB endemic in the country.

The study highlights severe challenges to the South African health system in meeting 90-90-90 targets. This hospital-based study showed poor uptake of testing in the communities (75.6%), poor linkage of care to health systems (76.7%) and poor adherence to therapy (65.8%) are the key factors that hamper achieving the 90-90-90 targets. These findings are mirrored by the poor performance of the district (72.1%, 82.7% and 91.5%) in achieving the 90-90-90 targets.

#### **6.2 RECOMMENDATIONS**

Health centres that treat PLWH need to adapt to screen and treat NCDs. South Africa can attempt to reach the WHO 25 x 25 goals of a 25% reduction in premature mortality from NCDs by 2025 with the use of existing resources (WHO, 2013).

NCDs is a growing problem in PLWH, irrespective if virological suppression is achieved. PLWH under the age of 40 years old were at-risk population for developing NCDs especially hypertension (n=32; 30.1%); chronic kidney disease (n=22; 21.4%); diabetes mellitus (n=11; 10.7%) and dyslipidaemia (n=6; 5.8%). Improved screening programs at health facilities and

community levels could prevent a new health crisis. An integrated health system with NCD and HIV treatment and screening could provide more holistic care for patients.

Economic and health burdens with regards to NCDs could be obviated by a two-pronged approach. In the short-term, low-cost screening for early detection of NCDs in whom early interventions effectively alter the natural history of the disease. The use of several low cost, high impact interventions for secondary prevention and clinical care are the key to the shortterm plan. In the long-term, population-based prevention strategies are needed to prevent the acquisition or augmentation of NCDs in low-risk populations and reduction of risk in populations already affected by health transition.

Increased community testing, improving linkage to health care and addressing adherence will play a key role in this next phase of the HIV pandemic in order to reach the 90-90-90 targets.

According to the Adherence Guidelines published by the National Department of Health South Africa (2016), shortfalls to adherence were:

- a) Lack of knowledge and understanding of disease and treatment
- b) Perceptions of disease
- c) Depression and anxiety
- d) Behavioural factors
- e) Treatment burden, treatment fatigue and adverse drug events
- f) Socioeconomic and demographic factors

g) Poor social support WESTERN CAPE

- h) Poor health care provider skills and attitude
- i) Organisational barriers like prolonged waiting time

The guidelines recommend universal, multiphase screening programs to improve linkage to care. This, however, does not translate into real-world screening programs due to the poor integration and compartmentalisation of care in primary health facilities. The knowledge between HCWs and patients need to be improved if adherence is to be improved. Specialised adherence councillors need to focus on integrating NCD and HIV counselling.

To address the future syndrome of HIV and NCDs within South Africa, an integrated chronic disease model is required (Knight, Schatz & Mukumbang, 2018). This model may be feasible within the South African primary health system if systemic challenges and change management are addressed during the implementation phase (Mahomed & Asmall, 2015).

The COVID pandemic has created a problem with adherence and the effects of which may still be in its infancy. The expected rise in advanced tuberculosis and delayed diagnosis of NCDs may contribute to increased hospitalisation in PLWH. The effects of COVID on the South African health system still need further evaluation.

A longer study focusing on mental health, smoking and effects of alcohol in addition to NCDs would provide more insight into the burden of NCDs within the PLWH population. A multicentre study would account for variations between rural, peri-urban and urban populations and the effects of HIV and NCD multimorbidity.



#### REFERENCES

- Achwoka, D., Waruru, A., Chen, T. H., Masamaro, K., Ngugi, E., Kimani, M., Mukui, I., Oyugi, J. O., Mutave, R., Achia, T., Katana, A., Ng'Ang'A, L., & De Cock, K. M. (2019). Noncommunicable disease burden among HIV patients in care: A national retrospective longitudinal analysis of HIV-treatment outcomes in Kenya, 2003-2013. *BMC Public Health*, *19*(1), 1–10. https://doi.org/10.1186/s12889-019-6716-2
- Allen, L., Williams, J., Townsend, N., Mikkelsen, B., Roberts, N., Foster, C., & Wickramasinghe, K. (2017). Socioeconomic status and non-communicable disease behavioural risk factors in low-income and lower-middle-income countries: a systematic review. *The Lancet Global Health*, 5(3), e277–e289. https://doi.org/10.1016/S2214-109X(17)30058-X
- Álvarez, B. M. F., Restrepo Castro, C. A., Hidrón Botero, A., Villa Franco, J. P., Trompa Romero, I. M., Restrepo Carvajal, L., Eusse García, A., Ocampo Mesa, A., Echeverri Toro, L. M., Porras Fernández de Castro, G. P., Ramírez Rivera, J. M., & Agudelo Restrepo, C. A. (2017). Hospitalization causes and outcomes in HIV patients in the late antiretroviral era in Colombia. *AIDS Research and Therapy*, *14*(1), 3–9. https://doi.org/10.1186/s12981-017-0186-3
- Ameh, S., Klipstein-Grobusch, K., Musenge, E., Kahn, K., Tollman, S., & Xavier Gómez-Olivé, F. (2016). Best oral presentation in the Faculty of Health Sciences at the University of the Witwatersrand Cross-Faculty Symposium in March 2016 Public Health Association of South Africa (PHASA) conference. *J Acquir Immune Defic Syndr*, 75(4), 472–479. http://links.lww.
- Asefa, T., Taha, M., Dejene, T., & Dube, L. (2013). Determinants of Defaulting from Antiretroviral Therapy Treatment in Nekemte Hospital, Eastern Wollega Zone, Western Ethiopia. 3(5), 130–135. https://doi.org/10.5923/j.phr.20130305.04
- Badri, M., Maartens, G., Bekker, L. G., & Wood, R. (2005). The spectrum and prognosis of AIDS-defining illnesses in Cape Town. Southern African Journal of HIV Medicine, 19, 11–17. https://doi.org/10.4102/sajhivmed.v6i2.587
- Badri, M., Wilson, D., & Wood, R. (2002). Effect of highly active antiretroviral therapy on incidence of tuberculosis in South Africa: a cohort study. *The Lancet*, 359(9323), 2059–

2064. https://doi.org/10.1016/S0140-6736(02)08904-3

- Baekken, M., Os, I., Sandvik, L., & Oektedalen, O. (2008). Hypertension in an urban HIVpositive population compared with the general population: influence of combination antiretroviral therapy. *Journal of Hypertension*, 26(11), 2126–2133. https://doi.org/10.1097/HJH.0b013e32830ef5fb
- Bessong, P. O., Matume, N. D., & Tebit, D. M. (2021). Potential challenges to sustained viral load suppression in the HIV treatment programme in South Africa: a narrative overview. *AIDS Research and Therapy*, 18(1), 1–17. https://doi.org/10.1186/s12981-020-00324-w
- Bor, J., Herbst, A., Newell, M., & Barnighausen, T. (2014). Increases in adult life expectancy in rural South Africa: valuing the scale-up of HIV treatment. *Science*, 339(6122), 339. https://doi.org/10.1126/science.1230413.Increases
- Boyd, C. M., & Lucas, G. M. (2014). Patient-centered care for people living with multimorbidity. *Current Opinion in HIV and AIDS*, 9(4), 419–427. https://doi.org/10.1097/COH.000000000000073
- Brennan, A. T., Jamieson, L., Crowther, N. J., Fox, M. P., George, J. A., Berry, K. M., Stokes, A., Maskew, M., Sanne, I., Long, L., Cassim, N., & Rosen, S. (2018).
  Prevalence, incidence, predictors, treatment, and control of hypertension among HIVpositive adults on antiretroviral treatment in public sector treatment programs in South Africa. *PLoS ONE*, *13*(10), 1–19. https://doi.org/10.1371/journal.pone.0204020
- Broom, J., Sowden, D., Williams, M., Taing, K., Morwood, K., & McGill, K. (2012).
  Moving from viral suppression to comprehensive patient-centered care: The high prevalence of comorbid conditions and health risk factors in HIV-1-infected patients in Australia. *Journal of the International Association of Physicians in AIDS Care*, *11*(2), 109–114. https://doi.org/10.1177/1545109711418832
- Butt, A. A., Fultz, S. L., Kwoh, C. K., Kelley, D., Skanderson, M., & Justice, A. C. (2004). Risk of diabetes in HIV infected veterans pre- and post-HAART and the role of HCV coinfection. *Hepatology*, 40(1), 115–119. https://doi.org/10.1002/hep.20289
- Butt, A. A., McGinnis, K., Rodriguez-Barradas, M. C., Crystal, S., Simberkoff, M., Goetz, M. B., Leaf, D., & Justice, A. C. (2009). HIV infection and the risk of diabetes mellitus. *Aids*, 23(10), 1227–1234. https://doi.org/10.1097/QAD.0b013e32832bd7af

- Castilho, J. L., Escuder, M. M., Veloso, V., Gomes, J. O., Jayathilake, K., Ribeiro, S., Souza, R. A., Ikeda, M. L., de Alencastro, P. R., Tupinanbas, U., Brites, C., McGowan, C. C., Grangeiro, A., & Grinsztejn, B. (2019). Trends and predictors of non-communicable disease multimorbidity among adults living with HIV and receiving antiretroviral therapy in Brazil. *Journal of the International AIDS Society*, 22(1), 1–9. https://doi.org/10.1002/jia2.25233
- Castilho, J. L., Shepherd, B. E., Koethe, J., Turner, M., Bebawy, S., Logan, J., Rogers, W. B., Raffanti, S., & Sterling, T. R. (2016). CD4+/CD8+ ratio, age, and risk of serious noncommunicable diseases in HIV-infected adults on antiretroviral therapy. *AIDS*, *30*(6), 899–908. https://doi.org/10.1097/QAD.0000000000000000005

Castro, K., Ward, J., Slutsker, L., Buehler, J., Jaffe, H., & Berkelman, R. (1993). 1993
 Revised Classification System for HIV Infection and Expanded Surveillance Case
 Definition for AIDS Among Adolescents and Adults.
 https://www.cdc.gov/mmwr/preview/mmwrhtml/00018871.htm

- Cesarman, E., Damania, B., Krown, S. E., Martin, J., Bower, M., & Whitby, D. (2019). Kaposi sarcoma. *Nature Reviews Disease Primers*, 5(1). https://doi.org/10.1038/s41572-019-0060-9
- Chihota, B., Vinikoor, M., Nyakulira, K., Lottie, H., Elvin, G., Charles, H., & Edford, S. (2019). NONCOMMUNICABLE DISEASES AS REASONS FOR ADMISSION AMONG HIV-INFECTED ADULTS IN ZAMBIA, https://2jg4quetidw2blbbq2ixwziwwpengine.netdna-ssl.com/wpcontent/uploads/sites/2/posters/2019/1430\_Chihota\_1064.pdf
- Chinula, L., Moses, A., & Gopal, S. (2017). HIV-associated malignancies in sub-Saharan Africa: Progress, challenges, and opportunities. *Current Opinion in HIV and AIDS*, 12(1), 89–95. https://doi.org/10.1097/COH.0000000000329
- Cichowitz, C., Pellegrino, R., Motlhaoleng, K., Martinson, N. A., Variava, E., & Hoffmann,
  C. J. (2018). Hospitalization and post-discharge care in South Africa: A critical event in
  the continuum of care. *PLoS ONE*, *13*(12), 1–11.
  https://doi.org/10.1371/journal.pone.0208429
- Coelho, L. E., Ribeiro, S. R., Veloso, V. G., Grinsztejn, B., & Luz, P. M. (2017). Hospitalization rates, length of stay and in-hospital mortality in a cohort of HIV infected

patients from Rio de Janeiro, Brazil. *Brazilian Journal of Infectious Diseases*, 21(2), 190–195. https://doi.org/10.1016/j.bjid.2016.10.007

- COGTA. (2020). iLembe District Municipality KZN. In *Department of Cooperative Governance and Traditional Affairs* (Vol. 53, Issue 9).
- Colvin, M., Dawood, S., Kleinschmidt, I., Mullick, S., & Lallo, U. (2001). Prevalence of HIV and HIV-related diseases in the adult medical wards of a tertiary hospital in Durban, South Africa. In *International Journal of STD and AIDS* (Vol. 12, Issue 6, pp. 386–389). https://doi.org/10.1258/0956462011923336
- Crowell, T. A., Ganesan, A., Berry, S. A., Deiss, R. G., Agan, B. K., & Okulicz, J. F. (2016). Hospitalizations among HIV controllers and persons with medically controlled HIV in the U.S. Military HIV Natural History study. *Journal of the International AIDS Society*, *19*(1), 1–6. https://doi.org/10.7448/IAS.19.1.20524
- Dave, J. A., Levitt, N. S., Ross, I. L., Lacerda, M., Maartens, G., & Blom, D. (2016). Antiretroviral therapy increases the prevalence of dyslipidemia in South African HIVinfected patients. *PLoS ONE*, 11(3), 1–13. https://doi.org/10.1371/journal.pone.0151911
- De Francesco, D., Verboeket, S. O., Underwood, J., Bagkeris, E., Wit, F. W., Mallon, P. W. G., Winston, A., Reiss, P., Sabin, C. A., Babalis, D., Boffito, M., Burgess, L., Mallon, P., Post, F., Sachikonye, M., Anderson, J., Asboe, D., Garvey, L., Pozniak, A., ... Van Oorspronk, S. (2018). Patterns of co-occurring comorbidities in people living with HIV. *Open Forum Infectious Diseases*, 5(11), 1–10. https://doi.org/10.1093/ofid/ofy272
- Department of Health South Africa. (2016). Adherence Guidelines for HIV, TB and NCDs. In *Policy and service delivery guidelines for linkages to care, adherence to treatment and retention in care* (Vol. 4, Issue February).
- Department of Health, & South African Medical Research Council. (2007). South Africa Demographic and Health Survey 2003. www.doh.gov.za/
- Edwards, T. (2016). Socio-Demographic Determinants of Health-Seeking Behaviour among the South African Population: An Analysis of NIDS. University of KwaZulu Natal.
- Fahme, S. A., Bloomfield, G. S., & Peck, R. (2018a). Hypertension in HIV-infected adults: Novel pathophysiologic mechanisms. *Hypertension*, 72(1), 44–55. https://doi.org/10.1161/HYPERTENSIONAHA.118.10893

- Fahme, S. A., Bloomfield, G. S., & Peck, R. (2018b). Hypertension in HIV-related Adults. *Hypertension*, 72(May), 44–55. https://doi.org/10.1161/HYPERTENSIONAHA.118.10893
- Falana, A., Akpojiyovwi, V., Sey, E., Akpaffiong, A., Agumbah, O., Chienye, S., Banks, J., Jones, E., Spooner, K. K., Salemi, J. L., Olaleye, O. A., Onyiego, S. D., & Salihu, H. M. (2018). Hospital length of stay and cost burden of HIV, tuberculosis, and HIV-tuberculosis coinfection among pregnant women in the United States. *American Journal of Infection Control*, 46(5), 564–570. https://doi.org/10.1016/j.ajic.2017.09.016
- Fenner, L., Atkinson, A., Boulle, A., Fox, M. P., Prozesky, H., Zürcher, K., Ballif, M., Furrer, H., Zwahlen, M., Davies, M. A., & Egger, M. (2017). HIV viral load as an independent risk factor for tuberculosis in South Africa: Collaborative analysis of cohort studies. *Journal of the International AIDS Society*, 20(1), 1–7. https://doi.org/10.7448/IAS.20.1.21327
- Fenner, L., Reid, S. E., Fox, M. P., Garone, D., Wellington, M., Prozesky, H., Zwahlen, M., Schomaker, M., Wandeler, G., Kancheya, N., Boulle, A., Wood, R., Henostroza, G., & Egger, M. (2013). Tuberculosis and the risk of opportunistic infections and cancers in HIV-infected patients starting ART in Southern Africa. *Tropical Medicine and International Health*, 18(2), 194–198. https://doi.org/10.1111/tmi.12026
- Ferrand, R. A., Bandason, T., Musvaire, P., Larke, N., Nathoo, K., Mujuru, H., Ndhlovu, C. E., Munyati, S., Cowan, F. M., Gibb, D. M., & Corbett, E. L. (2010). Causes of acute hospitalization in adolescence: Burden and spectrum of HIV-related morbidity in a country with an early-onset and severe HIV epidemic: A prospective survey. *PLoS Medicine*, 7(2). https://doi.org/10.1371/journal.pmed.1000178
- Fokam, J., Sosso, S. M., Yagai, B., Billong, S. C., Djubgang Mbadie, R. E., Kamgaing Simo, R., Edimo, S. V., Nka, A. D., Tiga Ayissi, A., Yimga, J. F., Takou, D., Moudourou, S., Ngo Nemb, M., Nfetam Elat, J. B., Santoro, M. M., Perno, C. F., Colizzi, V., & Ndjolo, A. (2019). Viral suppression in adults, adolescents and children receiving antiretroviral therapy in Cameroon: Adolescents at high risk of virological failure in the era of "test and treat." *AIDS Research and Therapy*, *16*(1), 10–17. https://doi.org/10.1186/s12981-019-0252-0

Ford, N., Matteelli, A., Shubber, Z., Hermans, S., Meintjes, G., Grinsztejn, B., Waldrop, G.,

Kranzer, K., Doherty, M., & Getahun, H. (2016). TB as a cause of hospitalization and in-hospital mortality among people living with HIV worldwide: A systematic review and meta-analysis. *Journal of the International AIDS Society*, *19*(1), 1–5. https://doi.org/10.7448/IAS.19.1.20714

- Ford, N., Shubber, Z., Meintjes, G., Grinsztejn, B., Eholie, S., Mills, E., Davies, M., Vitoria, M., Penazzato, M., Nsanzimana, S., & Frigati, L. (2015). Causes of hospital admission among people living with HIV worldwide: a systematic review and meta-analysis. *The Lancet*, 2(10), 438–444.
- Ford, N., Shubber, Z., Meintjes, G., Grinsztejn, B., Eholie, S., Mills, E., Davies, M., Vitoria, M., Penazzato, M., Nsanzimana, S., Frigati, L., O'Brien, D., Ellman, T., Ajose, O., Calmy, A., & Doherty, M. (2015). Causes of hospital admission among people living with HIV worldwide: a systematic review and meta-analysis. *The Lancet HIV*, 2(10), e438–e444. https://doi.org/10.1016/S2352-3018(15)00137-X
- Fox, M. P., Cutsem, G. Van, Giddy, J., Maskew, M., Keiser, O., Prozesky, H., Wood, R., Hernán, M. A., Sterne, J. A. C., Egger, M., & Boulle, A. (2012). Rates and Predictors of Failure of First-line Antiretroviral Therapy and Switch to Second-line ART in South Africa. JAIDS Journal of Acquired Immune Deficiency Syndromes, 60(4), 428–437. https://doi.org/10.1097/QAI.0b013e3182557785
- Franceschi, S., Lise, M., Clifford, G. M., Rickenbach, M., Levi, F., Maspoli, M., Bouchardy, C., Dehler, S., Jundt, G., Ess, S., Bordoni, A., Konzelmann, I., Frick, H., Dal Maso, L., Elzi, L., Furrer, H., Calmy, A., Cavassini, M., Ledergerber, B., & Keiser, O. (2010). Changing patterns of cancer incidence in the early-and late-HAART periods: The Swiss HIV Cohort Study. *British Journal of Cancer*, *103*(3), 416–422. https://doi.org/10.1038/sj.bjc.6605756
- Freedberg, K. A., Scharfstein, J. A., Seage, G. R., Losina, E., Weinstein, M. C., Craven, D. E., & Paltiel, A. D. (1998). The cost-effectiveness of preventing AIDS-related opportunistic infections. *Journal of the American Medical Association*, 279(2), 130–135. https://doi.org/10.1001/jama.279.2.130
- Freiberg, M. S., Chang, C. H., Kuller, L. H., Goetz, M. B., Leaf, D., Oursler, K. A., Mcginnis, K., Crothers, K., Sico, J., Crane, H., Warner, A., Gottlieb, S., Gottdiener, J., Tracy, R. P., Budoff, M., Watson, C., Armah, K. A., Doebler, D., Bryant, K., & Justice,

A. C. (2016). *HIV Infection and the Risk of Acute Myocardial Infarction*. *173*(8), 614–622. https://doi.org/10.1001/jamainternmed.2013.3728.HIV

- Garrib, A., Stoops, N., Dlamini, L., Govender, T., Rohde, J., & Herbst, K. (2008). An evaluation of the District Health Information System in rural South Africa. *South African Medical Journal*, 98(7), 522–549. https://doi.org/10.7196/SAMJ.426
- George, S., McGrath, N., & Oni, T. (2019). The association between a detectable HIV viral load and non-communicable diseases comorbidity in HIV positive adults on antiretroviral therapy in Western Cape, South Africa. *BMC Infectious Diseases*, 19(1), 1–11. https://doi.org/10.1186/s12879-019-3956-9
- Ghate, M., Deshpande, S., Tripathy, S., Nene, M., Gedam, P., Godbole, S., Thakar, M.,
  Risbud, A., Bollinger, R., & Mehendale, S. (2009). Incidence of common opportunistic infections in HIV-infected individuals in Pune, India: analysis by stages of immunosuppression represented by CD4 counts. *International Journal of Infectious Diseases*, 13(1). https://doi.org/10.1016/j.ijid.2008.03.029
- Giguère, K., Eaton, J. W., Marsh, K., Johnson, L. F., Johnson, C. C., Ehui, E., Jahn, A., Wanyeki, I., Mbofana, F., Bakiono, F., Mahy, M., & Maheu-Giroux, M. (2021). Trends in knowledge of HIV status and efficiency of HIV testing services in sub-Saharan Africa, 2000–20: a modelling study using survey and HIV testing programme data. *The Lancet HIV*, 8(5), e284–e293. https://doi.org/10.1016/S2352-3018(20)30315-5
- Gouda, H. N., Charlson, F., Sorsdahl, K., Ahmadzada, S., Ferrari, A. J., Erskine, H., Leung, J., Santamauro, D., Lund, C., Aminde, L. N., Mayosi, B. M., Kengne, A. P., Harris, M., Achoki, T., Wiysonge, C. S., Stein, D. J., & Whiteford, H. (2019). Burden of non-communicable diseases in sub-Saharan Africa, 1990–2017: results from the Global Burden of Disease Study 2017. *The Lancet Global Health*, 7(10), e1375–e1387. https://doi.org/10.1016/S2214-109X(19)30374-2
- Goujard, C., Bonarek, M., Meyer, L., Bonnet, F., Chaix, M. L., Deveau, C., Sinet, M.,
  Galimand, J., Delfraissy, J. F., Venet, A., Rouzioux, C., & Morlat, P. (2006). CD4 cell count and HIV DNA level are independent predictors of disease progression after primary HIV type 1 infection in untreated patients. *Clinical Infectious Diseases*, *42*(5), 709–715. https://doi.org/10.1086/500213
- Goulet, J. L., Fultz, S. L., Rimland, D., Butt, A., Gibert, C., Rodriguez-Barradas, M., Bryant,

K., & Justice, A. C. (2007). Do patterns of comorbidity vary by HIV status, age, and HIV severity? *Clinical Infectious Diseases*, *45*(12), 1593–1601. https://doi.org/10.1086/523577

- Govindasamy, D., Kranzer, K., Van Schaik, N., Noubary, F., Wood, R., Walensky, R. P., Freedberg, K. A., Bassett, I. V., & Bekker, L. G. (2013). Linkage to HIV, TB and noncommunicable disease care from a mobile testing unit in Cape Town, South Africa. *PLoS ONE*, 8(11), 1–11. https://doi.org/10.1371/journal.pone.0080017
- Guaraldi, G., Orlando, G., Zona, S., Menozzi, M., Carli, F., Garlassi, E., Berti, A., Rossi, E., Roverato, A., & Palella, F. (2011). Premature Age-Related Comorbidities Among HIV-Infected Persons Compared With the General Population. *Clinical Infectious Diseases*, 53(11), 1120–1126. https://doi.org/10.1093/cid/cir627
- Guaraldi, Giovanni, Zona, S., Menozzi, M., Carli, F., Bagni, P., Berti, A., Rossi, E., Orlando, G., Zoboli, G., & Palella, F. (2013). Cost of noninfectious comorbidities in patients with HIV. *ClinicoEconomics and Outcomes Research*, 5(1), 481–488. https://doi.org/10.2147/CEOR.S40607
- Halle, M. P., Essomba, N., Djantio, H., Tsele, G., Fouda, H., Luma, N. H., Ashuntantang, E. G., & Kaze, F. F. (2019). Clinical characteristics and outcome of HIV infected patients with chronic kidney disease in Sub Saharan Africa: An example from in Cameroon. *BMC Nephrology*, 20(1), 1–11. https://doi.org/10.1186/s12882-019-1446-3
- Han, T. M., Naicker, S., Ramdial, P. K., & Assounga, A. G. (2006). A cross-sectional study of HIV-seropositive patients with varying degrees of proteinuria in South Africa. *Kidney International*, 69(12), 2243–2250. https://doi.org/10.1038/sj.ki.5000339
- Haque, M., Emerson, S. H., Dennison, C. R., Navsa, M., & Levitt, N. S. (2005). Barriers to initiating insulin therapy in patients with type 2 diabetes mellitus in public-sector primary health care centres in Cape Town. South African Medical Journal = Suid-Afrikaanse Tydskrif Vir Geneeskunde, 95(10), 798–802.
- Hess, D. R. (2004). Retrospective studies and chart reviews. *Respiratory Care*, 49(10), 1171–1174.
- Hosseinpoor, A. R., Bergen, N., Kunst, A., Harper, S., Guthold, R., Rekve, D., d'Espaignet,E. T., Naidoo, N., & Chatterji, S. (2012). Socioeconomic inequalities in risk factors for

non communicable diseases in low-income and middle-income countries: results from the World Health Survey. *BMC Public Health*, *12*(1), 912. https://doi.org/10.1186/1471-2458-12-912

- Human Science Research Council. (2019). South African National HIV Prevalence, Incidence, Behaviour and Communication Survey, 2017. HSRC Press.
- Husain, N. E., Noor, S. K., Elmadhoun, W. M., Almobarak, A. O., Awadalla, H., Woodward, C. L., Mital, D., & Ahmed, M. H. (2017). Diabetes, metabolic syndrome and dyslipidemia in people living with HIV in Africa: Re-emerging challenges not to be forgotten. *HIV/AIDS Research and Palliative Care*, *9*, 193–202. https://doi.org/10.2147/HIV.S137974
- Ibanez-Gonzalez, D. L., Mendenhall, E., & Norris, S. A. (2014). A mixed methods exploration of patterns of healthcare utilization of urban women with non-communicable disease in South Africa. *BMC Health Services Research*, 14(1), 1–9. https://doi.org/10.1186/s12913-014-0528-y
- iLembe District Municipality. (2017). 2017-2022 Integrated Development Plan.
- Islam, F. M., Wu, J., Jansson, J., & Wilson, D. P. (2012). Relative risk of renal disease among people living with HIV: a systematic review and meta-analysis. BMC Public Health, 12(1), 234. https://doi.org/10.1186/1471-2458-12-234
- Ives, N. J., Gazzard, B. G., & Easterbrook, P. J. (2001). The Changing Pattern of AIDSdefining Illnesses with the Introduction of Highly Active Antiretroviral Therapy (HAART)in a London Clinic. *Journal of Infection*, 42(2), 134–139. https://doi.org/10.1053/jinf.2001.0810
- Jardine, T., & Davids, M. R. (2020). Global Dialysis Perspective: South Africa. *Kidney360*, *1*(12), 1432–1436. https://doi.org/10.34067/kid.0005152020
- Johnson, L. F., Mossong, J., Dorrington, R. E., Schomaker, M., Hoffmann, C. J., Keiser, O., Fox, M. P., Wood, R., Prozesky, H., Giddy, J., Garone, D. B., Cornell, M., Egger, M., & Boulle, A. (2013). Life Expectancies of South African Adults Starting Antiretroviral Treatment: Collaborative Analysis of Cohort Studies. *PLoS Medicine*, *10*(4). https://doi.org/10.1371/journal.pmed.1001418

Kachimanga, C., Cundale, K., Wroe, E., Nazimera, L., Jumbe, A., Dunbar, E., & Kalanga, N.

(2017). Novel approaches to screening for noncommunicable diseases: Lessons from Neno, Malawi. *Malawi Medical Journal*, *29*(2), 78–83. https://doi.org/10.4314/mmj.v29i2.1

- Karim, S. S. A., Churchyard, G. J., Karim, A., & Lawn, S. D. (2010). Escalate the Public Health Response. 374(9693), 921–933. https://doi.org/10.1016/S0140-6736(09)60916-8.HIV
- Kim, D. J., Westfall, A. O., Chamot, E., Willig, A. L., Mugavero, M. J., Ritchie, C., Burkholder, G. A., Crane, H. M., Raper, J. L., Saag, M. S., & Willig, J. H. (2012).
  Multimorbidity Patterns in HIV-Infected Patients. *JAIDS Journal of Acquired Immune Deficiency Syndromes*, 61(5), 600–605. https://doi.org/10.1097/qai.0b013e31827303d5
- Kim, J. H., Psevdos, G., Gonzalez, E., Singh, S., Kilayko, M. C., & Sharp, V. (2013). Allcause mortality in hospitalized HIV-infected patients at an acute tertiary care hospital with a comprehensive outpatient HIV care program in New York City in the era of highly active antiretroviral therapy (HAART). *Infection*, 41(2), 545–551. https://doi.org/10.1007/s15010-012-0386-7
- Knight, L., Schatz, E., & Mukumbang, F. C. (2018). "I attend at Vanguard and i attend here as well": Barriers to accessing healthcare services among older South Africans with HIV and non-communicable diseases 11 Medical and Health Sciences 1117 Public Health and Health Services. *International Journal for Equity in Health*, 17(1), 1–10. https://doi.org/10.1186/s12939-018-0863-4
- Koethe, J., Grome, H., Jenkins, C., Spyros, A., & Sterling, T. (2017). The Metabolic and Cardiovascular Consequences of Obesity in Persons with HIV on Long-term Antiretroviral Therapy Access. *Physiology & Behavior*, 176(3), 139–148. https://doi.org/10.1016/j.physbeh.2017.03.040
- Kushitor, S. B., Sanuade, O. A., Baatiema, L., Kushitor, M. K., Afrifa-Anane, E. K., & Awuah, R. B. (2021). Non-communicable disease comorbidities in KwaZulu-Natal Province, South Africa. *South African Medical Journal*, *111*(2), 149–158. https://doi.org/10.7196/SAMJ.2021.V111I2.14744
- KwaZulu Natal Department of Health. (2020). 2019/20 ANNUAL REPORT.

KZN Provincial Health Summit. (2011). Non Communicable Disease.



- Lake, L., Shung-King, M., Hendricks, M., Heywood, M., Nannan, N., Laubscher, R., Bradshaw, D., Mathews, C., Goga, A., Ramraj, T., & Chirinda, W. (2019). Prioritising Child and Adolescent Health: A Human Rights Imperative. *South African Child Gauge* 2019, 30–62.
- Lakoh, S., Jiba, D. F., Kanu, J. E., Poveda, E., Salgado-Barreira, A., Sahr, F., Sesay, M., Deen, G. F., Sesay, T., Gashau, W., Salata, R. A., & Yendewa, G. A. (2019). Causes of hospitalization and predictors of HIV-associated mortality at the main referral hospital in Sierra Leone: A prospective study. *BMC Public Health*, 19(1), 1–9. https://doi.org/10.1186/s12889-019-7614-3
- Levitt, N. S., Peer, N., Steyn, K., Lombard, C., Maartens, G., Lambert, E. V., & Dave, J. A. (2016). Increased risk of dysglycaemia in South Africans with HIV; especially those on protease inhibitors. *Diabetes Research and Clinical Practice*, 119, 41–47. https://doi.org/10.1016/j.diabres.2016.03.012
- Lloyd-Sherlock, P., Beard, J., Minicuci, N., Ebrahim, S., & Chatterji, S. (2014). Hypertension among older adults in lowand middle-income countries: Prevalence, awareness and control. *International Journal of Epidemiology*, 43(1), 116–128. https://doi.org/10.1093/ije/dyt215
- Long, L. C., Fox, M. P., Sauls, C., Evans, D., Sanne, I., & Rosen, S. B. (2016). The high cost of HIV-positive inpatient care at an urban hospital in Johannesburg, South Africa. *PLoS ONE*, 11(2). https://doi.org/10.1371/journal.pone.0148546
- Loupa, C. V., Rodriguez, B., McComsey, G., Gripshover, B., Salata, R. A., Valdez, H., Lisgaris, M. V., Fulton, S. A., & Lederman, M. M. (2006). Gender differences in human immunodeficiency virus (HIV) RNA and CD4 cell counts among new entrants to HIV care. *Clinical Microbiology and Infection*, *12*(4), 389–391. https://doi.org/10.1111/j.1469-0691.2006.01368.x
- Low, A., Gavriilidis, G., Larke, N., B-Lajoie, M. R., Drouin, O., Stover, J., Muhe, L., & Easterbrook, P. (2016). Incidence of Opportunistic Infections and the Impact of Antiretroviral Therapy among HIV-Infected Adults in Low- and Middle-Income Countries: A Systematic Review and Meta-analysis. *Clinical Infectious Diseases*, 62(12), 1595–1603. https://doi.org/10.1093/cid/ciw125

Madala, N. D., Thusi, G. P., Assounga, A. G. H., & Naicker, S. (2014). Characteristics of

South African patients presenting with kidney disease in rural KwaZulu-Natal: A cross sectional study. *BMC Nephrology*, *15*(1), 1–9. https://doi.org/10.1186/1471-2369-15-61

- Mahomed, O. H., & Asmall, S. (2015). Development and implementation of an integrated chronic disease model in South Africa: Lessons in the management of change through improving the quality of clinical practice. *International Journal of Integrated Care*, 15(OCTOBER-DECEMBER2015), 1–13. https://doi.org/10.5334/ijic.1454
- Maimela, E., Alberts, M., Modjadji, S. E. P., Choma, S. S. R., Dikotope, S. A., Ntuli, T. S., & Van Geertruyden, J. P. (2016). The prevalence and determinants of chronic non-communicable disease risk factors amongst adults in the Dikgale Health Demographic and Surveillance System (HDSS) site, limpopo province of South Africa. *PLoS ONE*, *11*(2), 1–18. https://doi.org/10.1371/journal.pone.0147926
- Manne-Goehler, J., Montana, L., Gómez-Olivé, F. X., Rohr, J., Harling, G., Wagner, R. G., Wade, A., Kabudula, C. W., Geldsetzer, P., Kahn, K., Tollman, S., Berkman, L. F., Bärnighausen, T. W., & Gaziano, T. A. (2017). The ART Advantage: Health Care Utilization for Diabetes and Hypertension in Rural South Africa. *Journal of Acquired Immune Deficiency Syndromes*, 75(5), 561–567. https://doi.org/10.1097/QAI.00000000001445
- Marinda, E., Simbayi, L., Zuma, K., Zungu, N., Moyo, S., Kondlo, L., Jooste, S., Nadol, P., Igumbor, E., Dietrich, C., & Briggs-Hagen, M. (2020). Towards achieving the 90–90–90 HIV targets: Results from the south African 2017 national HIV survey. *BMC Public Health*, 20(1), 1–12. https://doi.org/10.1186/s12889-020-09457-z
- Mash, B., Fairall, L., Adejayan, O., Ikpefan, O., Kumari, J., Matheel, S., Okun, R., & Yogolelo, W. (2012). A morbidity survey of South African primary care. *PLoS ONE*, 7(3). https://doi.org/10.1371/journal.pone.0032358
- Massyn, N., Barron, P., Day, C., Ndlovu, N., & Padarath, A. (2020). District Health Barometer 2018/19. Durban: Health Systems Trust. In *Health Systems Trust* (Vol. 53, Issue 9). https://doi.org/10.1017/CBO9781107415324.004
- Means, A. R., Risher, K. A., Ujeneza, E. L., Maposa, I., Nondi, J., & Bellan, S. E. (2016). Impact of age and sex on CD4+ cell count trajectories following treatment initiation: An analysis of the Tanzanian HIV treatment database. *PLoS ONE*, *11*(10), 1–13. https://doi.org/10.1371/journal.pone.0164148

- Meintjes, G., Kerkhoff, A. D., Burton, R., Schutz, C., Boulle, A., Van Wyk, G., Blumenthal, L., Nicol, M. P., & Lawn, S. D. (2015). HIV-related medical admissions to a South African district hospital remain frequent despite effective antiretroviral therapy scale-up. *Medicine (United States)*, 94(50), 1–10. https://doi.org/10.1097/MD.0000000002269
- Meyer-Rath, G., Johnson, L. F., Pillay, Y., Blecher, M., Brennan, A. T., Long, L., Moultrie, H., Sanne, I., Fox, M. P., & Rosen, S. (2017). Changing the South African national antiretroviral therapy guidelines: The role of cost modelling. *PLoS ONE*, *12*(10), 1–15. https://doi.org/10.1371/journal.pone.0186557
- Miszkurka, M., Haddad, S., Langlois, É. V., Freeman, E. E., Kouanda, S., & Zunzunegui, M. (2012). Heavy burden of non-communicable diseases at early age and gender disparities in an adult population of Burkina Faso: World health survey. *BMC Public Health*, *12*(1), 24. https://doi.org/10.1186/1471-2458-12-24
- Mocroft, A., Sterne, J. A. C., Egger, M., May, M., Grabar, S., Furrer, H., Sabin, C.,
  Fatkenheuer, G., Justice, A., Reiss, P., D'Arminio Monforte, A., Gill, J., Hogg, R.,
  Bonnet, F., Kitahata, M., Staszewski, S., Casabona, J., Harris, R., Saag, M. S., ... Pisu,
  M. (2009). Variable Impact on Mortality of AIDS-Defining Events Diagnosed during
  Combination Antiretroviral Therapy: Not All AIDS-Defining Conditions Are Created
  Equal. *Clinical Infectious Diseases*, 48(8), 1138–1151. https://doi.org/10.1086/597468
- Mphatswe, W., Mate, K. S., Bennett, B., Ngidi, H., Reddy, J., Barker, P. M., & Rollins, N. (2012). Improving public health information: a data quality intervention in KwaZulu-Natal, South Africa. *Bulletin of the World Health Organization*, 90(3), 176–182. https://doi.org/10.2471/BLT.11.092759
- Musoke, D., Atusingwize, E., Ikhile, D., Nalinya, S., Ssemugabo, C., Lubega, G. B.,
  Omodara, D., Ndejjo, R., & Gibson, L. (2021). Community health workers' involvement in the prevention and control of non-communicable diseases in Wakiso District, Uganda. *Globalization and Health*, 17(1), 1–11. https://doi.org/10.1186/s12992-020-00653-5
- Naicker, S. (2013). End-stage renal disease in Sub-Saharan Africa. International Society of Nephrology, 161–163. https://doi.org/10.1038/kisup.2013.4
- National Department of Health, Statistics South Africa, & South African Medical Research Council. (2019). Demographic and Health Survey 2016. In *Demographic and Health Survey 2016*.

http://etd.uwc.ac.za/

- Nduka, C. U., Stranges, S., Sarki, A. M., Kimani, P. K., & Uthman, O. A. (2016). Evidence of increased blood pressure and hypertension risk among people living with HIV on antiretroviral therapy: a systematic review with meta-analysis. *Journal of Human Hypertension*, 30(6), 355–362. https://doi.org/10.1038/jhh.2015.97
- Njuguna, B., Vorkoper, S., Patel, P., Reid, M. J. A., Vedanthan, R., Pfaff, C., Park, P. H., Fischer, L., Laktabai, J., & Pastakia, S. D. (2018). Models of integration of HIV and noncommunicable disease care in sub-Saharan Africa. *AIDS*, *32*, S33–S42. https://doi.org/10.1097/QAD.00000000001887
- Noubissi, E. C., Katte, J.-C., & Sobngwi, E. (2018). Diabetes and HIV. *Current Diabetes Reports*, 18(11), 125. https://doi.org/10.1007/s11892-018-1076-3
- Okpechi, I., Swanepoel, C., Duffield, M., Mahala, B., Wearne, N., Alagbe, S., Barday, Z.,
  Arendse, C., & Rayner, B. (2011). Patterns of renal disease in Cape Town South Africa:
  A 10-year review of a single-centre renal biopsy database. *Nephrology Dialysis Transplantation*, 26(6), 1853–1861. https://doi.org/10.1093/ndt/gfq655
- Onagbiye, S. O., Tsolekile, L. P., & Puoane, T. (2020). Knowledge of Non-communicable Disease Risk Factors among Community Health Workers in South Africa. *The Open Public Health Journal*, 13(1), 430–437. https://doi.org/10.2174/1874944502013010430
- Oni, T., Youngblood, E., Boulle, A., McGrath, N., Wilkinson, R. J., & Levitt, N. S. (2015). Patterns of HIV, TB, and non-communicable disease multi-morbidity in peri-urban South Africa- a cross sectional study. *BMC Infectious Diseases*, 15(1), 1–8. https://doi.org/10.1186/s12879-015-0750-1
- Osetinsky, B., Hontelez, J. A. C., Lurie, M. N., McGarvey, S. T., Bloomfield, G. S., Pastakia, S. D., Wamai, R., Bärnighausen, T., de Vlas, S. J., & Galárraga, O. (2019).
  Epidemiological And Health Systems Implications Of Evolving HIV And Hypertension In South Africa And Kenya. *Health Affairs*, *38*(7), 1173–1181. https://doi.org/10.1377/hlthaff.2018.05287
- Padayatchi, N., Daftary, A., Naidu, N., Naidoo, K., & Pai, M. (2019). Tuberculosis:
  Treatment failure, or failure to treat? Lessons from India and South Africa. *BMJ Global Health*, 4(1), 1–6. https://doi.org/10.1136/bmjgh-2018-001097
- Pakenham-Walsh, N., & Bukachi, F. (2009). Information needs of health care workers in

developing countries: A literature review with a focus on Africa. *Human Resources for Health*, 7, 1–13. https://doi.org/10.1186/1478-4491-7-30

- Palella, F. J., Baker, R. K., Moorman, A. C., Chmiel, J. S., Wood, K. C., Brooks, J. T., & Holmberg, S. D. (2006). Mortality in the highly active antiretroviral therapy era: Changing causes of death and disease in the HIV outpatient study. *Journal of Acquired Immune Deficiency Syndromes*, 43(1), 27–34. https://doi.org/10.1097/01.qai.0000233310.90484.16
- Patel, P, Rose, C., Collins, P., Nuche-Berenguer, B., Sahasrabuddhe, V., Peprah, E., Vorkoper, S., Pastakia, S., Rausch, D., & Levitt, N. (2018). Noncommunicable diseases among HIV-infected persons in low-income and middle-income countries: A systematic review and meta-analysis. *Aids*, *32*(November 2017), S5–S20. https://doi.org/10.1097/QAD.0000000000001888
- Patel, Pragna, Hanson, D. L., Sullivan, P. S., Novak, R. M., Moorman, A. C., Tong, T. C., Holmberg, S. D., & Brooks, J. T. (2008). Incidence of Types of Cancer among HIV-Infected Persons Compared with the General Population in the United States, 1992– 2003. Annals of Internal Medicine, 148(10), 728. https://doi.org/10.7326/0003-4819-148-10-200805200-00005
- Peer, N., Bogoch, I. I., Bassat, Q., Newcombe, L., Watson, L. K., Nagelkerke, N., & Jha, P. (2019). AIDS-defining causes of death from autopsy findings for HIV-positive individuals in sub-Saharan Africa in the pre- and post-ART era: A systematic review and meta-analyses. *Gates Open Research*, *3*, 1509. https://doi.org/10.12688/gatesopenres.13041.1
- Pheiffer, C., Pillay-Van Wyk, V., Joubert, J. D., Levitt, N., Nglazi, M. D., & Bradshaw, D. (2018). The prevalence of type 2 diabetes in South Africa: A systematic review protocol. *BMJ Open*, 8(7), 2–5. https://doi.org/10.1136/bmjopen-2017-021029
- Pillay, Y., & Johnson, L. (2021). World AIDS day 2020: Reflections on global and South African progress and continuing challenges. *Southern African Journal of HIV Medicine*, 22(1), 1–5. https://doi.org/10.4102/SAJHIVMED.V22I1.1205
- Prins, M., Robertson, J. R., Brettle, R. P., Aguado, I. H., Broers, B., Boufassa, F., Goldberg,
  D. J., Zangerle, R., Coutinho, R. A., & van den Hoek, A. (1999). Do gender differences in CD4 cell counts matter? *AIDS*, *13*(17), 2361–2364. https://doi.org/10.1097/00002030-

199912030-00007

- Prioreschi, A., Munthali, R. J., Soepnel, L., Goldstein, J. A., Micklesfield, L. K., Aronoff, D. M., & Norris, S. A. (2017). Incidence and prevalence of type 2 diabetes mellitus with HIV infection in Africa: A systematic review and meta-analysis. *BMJ Open*, 7(3), 1–11. https://doi.org/10.1136/bmjopen-2016-013953
- Quintão, C., Andrade, P., & Almeida, F. (2020). How to Improve the Validity and Reliability of a Case Study Approach? *Journal of Interdisciplinary Studies in Education*, 9(2), 273– 284. https://doi.org/10.32674/jise.v9i2.2026
- Raberahona, M., Razafinambinintsoa, T., Andriananja, V., Ravololomanana, N., Tongavelona, J., Rakotomalala, R., Andriamamonjisoa, J., Andrianasolo, R. L., Rakotoarivelo, R. A., & De Dieu Randria, M. J. (2018). Hospitalization of HIV positive patients in a referral tertiary care hospital in antananarivo madagascar, 2010-2016: Trends, causes and outcome. *PLoS ONE*, *13*(8), 2010–2016. https://doi.org/10.1371/journal.pone.0203437
- Rheeder, P., Morris-Paxton, A. A., Ewing, R. M. G., & Woods, D. (2017). The noncommunicable disease outcomes of primary healthcare screening in two rural subdistricts of the Eastern Cape Province, South Africa. *African Journal of Primary Health Care and Family Medicine*, 9(1), 1–7. https://doi.org/10.4102/phcfm.v9i1.1466
- Riedel, D. J., Rositch, A. F., & Redfield, R. R. (2015). Patterns of HIV viremia and viral suppression before diagnosis of non-AIDS-defining cancers in HIV-infected individuals. *Infectious Agents and Cancer*, 10(1), 1–7. https://doi.org/10.1186/s13027-015-0033-x
- Ryscavage, P., Still, W., Nyemba, V., & Stafford, K. (2019). Prevalence of Systemic Hypertension Among HIV-Infected and HIV-Uninfected Young Adults in Baltimore, Maryland. *Southern Medical Journal*, *112*(7), 387–391. https://doi.org/10.14423/SMJ.000000000001001
- Sasco, A. J., Jaquet, A., Boidin, E., Ekouevi, D. K., Thouillot, F., LeMabec, T., Forstin, M. A., Renaudier, P., N'Dom, P., Malvy, D., & Dabis, F. (2010). The challenge of AIDS-related malignancies in sub-Saharan Africa. *PLoS ONE*, 5(1). https://doi.org/10.1371/journal.pone.0008621

Schneider, M., Bradshaw, D., Steyn, K., Norman, R., & Laubscher, R. (2009). Poverty and

non-communicable diseases in South Africa. *Scandinavian Journal of Public Health*, 37(2), 176–186. https://doi.org/10.1177/1403494808100272

- Schouten, J., Wit, F. W., Stolte, I. G., Kootstra, N. A., Van Der Valk, M., Geerlings, S. E., Prins, M., & Reiss, P. (2014). Cross-sectional comparison of the prevalence of ageassociated comorbidities and their risk factors between hiv-infected and uninfected individuals: The age H IV cohort study. *Clinical Infectious Diseases*, 59(12), 1787– 1797. https://doi.org/10.1093/cid/ciu701
- Seo, J. W., Kim, K., Jun, K. Il, Kang, C. K., Moon, S. M., Song, K. H., Bang, J. H., Kim, E. S., Kim, H. Bin, Park, S. W., Kim, N. J., Choe, P. G., Park, W. B., & Oh, M. D. (2020). Recovery of tenofovir-induced nephrotoxicity following switch from tenofovir disoproxil fumarate to tenofovir alafenamide in human immunodeficiency virus-positive patients. *Infection and Chemotherapy*, *52*(3), 381–388. https://doi.org/10.3947/ic.2020.52.3.381
- Shaaban, A. N., & Martins, M. R. O. (2019). The Importance of Improving the Quality of Care Among HIV/AIDS Hospitalizations in Portugal. *Frontiers in Public Health*, 7(September), 1–4. https://doi.org/10.3389/fpubh.2019.00266
- Shiels, M. S., & Engels, E. A. (2017). Evolving epidemiology of HIV-associated malignancies. *Current Opinion in HIV and AIDS*, *12*(1), 6–11. https://doi.org/10.1097/COH.000000000000327
- Sitas, F., Bezwoda, W. R., Levin, V., Ruff, P., Kew, M. C., Hale, M. J., Carrara, H., Beral, V., Fleming, G., Odes, R., & Weaving, A. (1997). Association between human immunodeficiency virus type 1 infection and cancer in the black population of Johannesburg and Soweto, South Africa. *British Journal of Cancer*, 75(11), 1704–1707. https://doi.org/10.1038/bjc.1997.290
- South African National Department of Health. (2016). *National HIV Testing Services (HTS) Guideline*. http://asp.portal.gov.bd/sites/default/files/files/asp.portal.gov.bd/page/2d04f70c\_c5e5\_4

d3d\_9a13\_e8cc7e5af9c9/2020-10-13-15-08-4a1e3ea20e31310a8d86f2512d8a933c.pdf

South African National Department of Health. (2019). 2019 ART Clinical Guidelines for the Management of HIV in Adults, Pregnancy, Adolescents, Children, Infants and Neonates (Issue March). https://sahivsoc.org/Files/2019 ART Guideline 28042020 pdf.pdf

- South African National Department of Health. (2020). *Standard Operating Procedure for comprehensive community HIV and TB services in a mobile unit* (Issue June).
- Stringhini, S., Carmeli, C., Jokela, M., Avendaño, M., McCrory, C., D'Errico, A., Bochud,
  M., Barros, H., Costa, G., Chadeau-Hyam, M., Delpierre, C., Gandini, M., Fraga, S.,
  Goldberg, M., Giles, G. G., Lassale, C., Kenny, R. A., Kelly-Irving, M., Paccaud, F., ...
  Kivimäki, M. (2018). Socioeconomic status, non-communicable disease risk factors, and
  walking speed in older adults: Multi-cohort population based study. *BMJ (Online)*, *360*,
  1–10. https://doi.org/10.1136/bmj.k1046
- Temu, T. M., Polyak, S. J., Zifodya, J. S., Wanjalla, C. N., Koethe, J. R., Masyuko, S., Nyabiage, J., Kinuthia, J., Gervassi, A. L., Oyugi, J., Page, S., & Farquhar, C. (2020). Endothelial dysfunction is related to monocyte activation in antiretroviral-treated people with HIV and HIV-negative adults in Kenya. *Open Forum Infectious Diseases*, 7(10), 1– 7. https://doi.org/10.1093/ofid/ofaa425
- Thomas, J. (2001). Acquired immunodeficiency syndrome-associated cancers in Sub-Saharan Africa. *Seminars in Oncology*, 28(2), 198–206. https://doi.org/10.1016/S0093-7754(01)90092-2
- Thomas, L., Manning, A., Holmes, C., Naidoo, S., Van Der Linde, F., Gray, G., & Martinson, N. (2007). Comparative costs of inpatient care for HIV-infected and uninfected children and adults in Soweto, South Africa. *Journal of Acquired Immune Deficiency Syndromes*, 46(4), 410–416. https://doi.org/10.1097/QAI.0b013e318156ec90
- Tinetti, M. E., Naik, A. D., & Dodson, J. A. (2016). Moving from disease-centered to patient goals-directed care for patients with multiple chronic conditions: Patient value-based care. JAMA Cardiology, 1(1), 9–10. https://doi.org/10.1001/jamacardio.2015.0248
- UNAIDS. (2014). 90-90-90 An ambitious treatment target to help end the AIDS epidemic. In *Joint United Nations Programme on HIV/AIDS (UNAIDS)*.
- UNAIDS. (2017). 2019 Global AIDS update. In UNAIDS. https://doi.org/10.2307/j.ctt1t898kc.12
- UNAIDS. (2019). Seizing the moment. In Canadian Packaging (Vol. 72, Issues 1–2).
- UNAIDS. (2020). UNAIDS DATA 2020.
- Van Heerden, A., Barnabas, R. V., Norris, S. A., Micklesfield, L. K., Van Rooyen, H., &

Celum, C. (2017). High prevalence of HIV and non-communicable disease (NCD) risk factors in rural KwaZulu-Natal, South Africa. *Journal of the International AIDS Society*, 20(2). https://doi.org/10.1002/jia2.25012

- Wagner, M. J., Ravi, V., Menter, D. G., & Sood, A. K. (2017). Endothelial cell malignancies: new insights from the laboratory and clinic. *Npj Precision Oncology*, 1(1), 1–12. https://doi.org/10.1038/s41698-017-0013-2
- Wiggill, T. M., Mantina, H., Willem, P., Perner, Y., & Stevens, W. S. (2011). Changing pattern of lymphoma subgroups at a tertiary academic complex in a high-prevalence HIV setting: A South African perspective. *Journal of Acquired Immune Deficiency Syndromes*, 56(5), 460–466. https://doi.org/10.1097/QAI.0b013e31820bb06a
- Wills, N. K., Lawrence, D. S., Botsile, E., Tenforde, M. W., & Jarvis, J. N. (2021). The prevalence of laboratory-confirmed Pneumocystis jirovecii in HIV-infected adults in Africa: A systematic review and meta-analysis . *Medical Mycology, February*. https://doi.org/10.1093/mmy/myab002
- Womack, J. A., Chang, C. C. H., So-Armah, K. A., Alcorn, C., Baker, J. V., Brown, S. T., Budoff, M., Butt, A. A., Gibert, C., Goetz, M. B., Gottdiener, J., Gottlieb, S., Justice, A. C., Leaf, D., McGinnis, K., Rimland, D., Rodriguez-Barradas, M. C., Sico, J., Skanderson, M., ... Freiberg, M. S. (2014). HIV infection and cardiovascular disease in women. *Journal of the American Heart Association*, 3(5), 1–8. https://doi.org/10.1161/JAHA.114.001035
- World Health Organization. (2019). Global Tuberculosis Report 2019.
- World Health Organization (WHO). (2012). WHO policy on collaborative TB / HIV activities Guidelines for national programmes and other stakeholders. *Creative Lynx*, 330, 2–36. https://doi.org/23586124
- World Health Organization (WHO). (2018). *WHO country cooperation strategy at a glance: South Africa*. World Health Organization. https://apps.who.int/iris/handle/10665/136874
- Young, F., Critchley, J. A., Johnstone, L. K., & Unwin, N. C. (2009). A review of comorbidity between infectious and chronic disease in Sub Saharan Africa: TB and Diabetes Mellitus, HIV and Metabolic Syndrome, and the impact of globalization. *Globalization and Health*, 5, 1–9. https://doi.org/10.1186/1744-8603-5-9



# APPENDICES

Appendix I: A breakdown of infectious disease admissions by organ system/aetiology

Study Number	
Hospital Number	


# Demographics

Age	
Race	
Sex	

Date of admission	
Date of discharge	

Presenting	
problem	

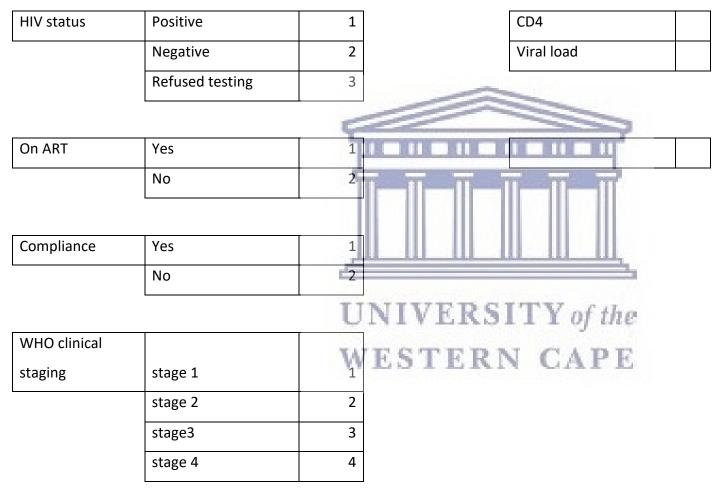
Diagnosis	



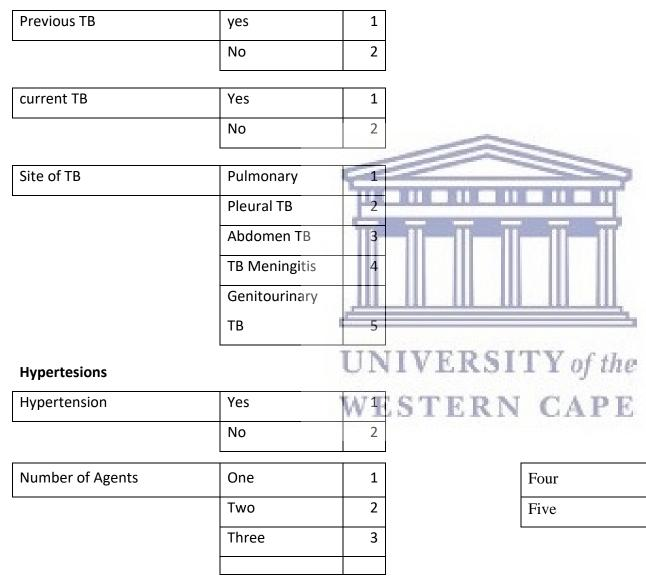
# UNIVERSITY of the WESTERN CAPE



### **HIV details**



# Tuberculosis



http://etd.uwc.ac.za/

4

5

Target organ damage	Yes	1
	No	2

# Diabetes

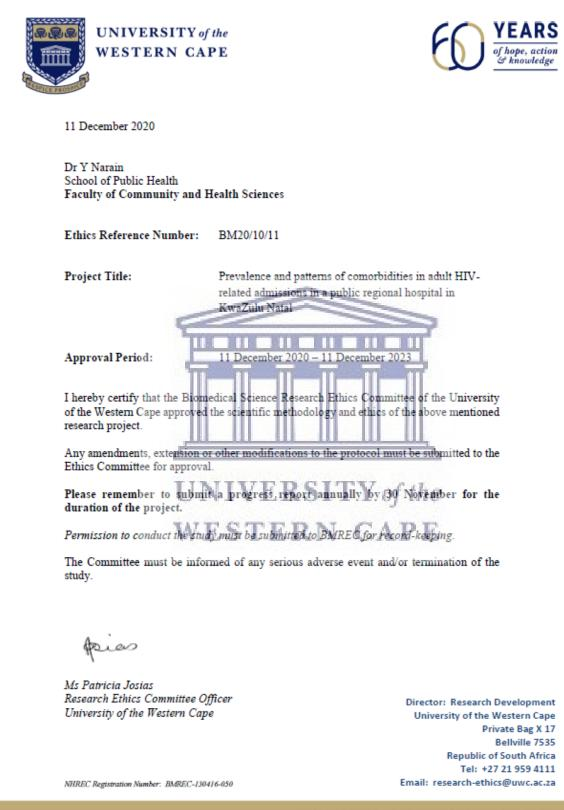
Diabetes	Yes	1 HbA1C
	No	2
		THE REAL PLACE AND ADDRESS OF
Medication	Insulin	
	Oral agents	
	Both	3
Target organ damage	Yes	1
	No	UNIVERSITY of the
		OTTI V LIKSI I I OJ INE
Dyslipidemia		WESTERN CAPE
Dyslipidaemia	Yes	1
	No	2

# **Renal Failure**

Renal failure	Yes	1		Urea		
	No	2		eGFR		
Dialysis requiring	Yes	1		Patient on TDF	Yes	1
	No	2			No	2
CVS complications		G				
Myocardial		Т				
Infarction	Yes	1				
	No	2				
Stroke	Yes	<u>I</u>				
	No	2				
Malignancy		U.	NIVERSI	<b>TY</b> of the		
Malignancy	Hodgkins lymphoma	W	ESTERN	Lung ca PE	6	
	Non Hodgkins					
	lymphoma	2		Liver ca	7	
	Karposi Sarcoma	3			-	1
	Cervix Ca	4				
	Prostrate ca	5				

Appendix 2: GJGMRH permission to conduct study

Health Tel: 0324376015 Fax. 0867567	S	XN 10 -	ealth	GJGM REGIONAL HOSPIT Postal Address: Private Bag x10609, Stanger 44
PROVINCE OF KWAZULU-NATAL  Tel: 037437615 Fax. 086766/ Email gustavo.lopez@kex.hhealth.go  OFFICE OF THE SENIOR MANAGER: MEDICAL SERVICES  Enquiries: Dr. G. Lopez EXT: 6015 DATE: /07/2021  Dr Yejna Narain Medical Officer Department of Internal Medicine GJGMR Hospital  RE: PERMISSION TO CONDUCT RESEARCH AT STANGER HOSPITAL. Dear Dr Y Narain:  I have pleasure in informing you that permission has been granted to you by Stanger Hospital to conduct research on: PREMALENCE AND PATTERNS OF CONCORDIDITIES IN ADULT HIV- RELATED ADMISSIONS IN A PUBLIC REGIONAL HOSPITAL IN KWAZULU NATAL  Please note the following  . Please ensure that you adhere to all policies, procedures, protocols and guidelines of the Department of Health with regards to this research.  . This research will only commerce once this office has the object research.  . Stanger Hospital Will not provide any resources for this research.  . You will be expected to provide feedback on your findings to GJGMR Hospital.  Thanking you  Senior Manager: Medical Services	SAL	N. 1 44		Postal Address. Private bag x 10609, Stanger 44
OFFICE OF THE SENIOR MANAGER: MEDICAL SERVICES  Enquiries: Dr. G. Lopez EXT: 6015 DATE: /07/2021  Dr Yejna Narain Medical Officer Department of Internal Medicine GJGMR Hospital  RE: PERMISSION TO CONDUCT RESEARCH AT STANGER HOSPITAL. Dear Dr Y Narain; I have pleasure in informing you that permission has been granted to you by Stanger Hospital to conduct research on: PREVALENCE AND PATTERNS DF CONDRIBIDITES IN ADULT HIV- RELATED ADMISSIONS IN A PUBLIC REGIONAL HOSPITAL IN KWAZULU NATAL  Please note the following:  1. Please ensure that you adhere to all policies, procedures, protocols and guidelines of the Department of Health with regards to this research;  2. This research will buly commence once this office has recearch. 3. Please ensure that you adhere to all policies for this research; 3. Please ensure this office informed proto you gormence your research. 4. Stanger Hospital with not provide any resource for this research; 3. You will be expected to provide feedback on your findings to GJGMR Hospital. Thanking you:	~	Includer 2004		Email.gustavo.iopez@kznneaitn.gov
EXT: 6015 DATE: /07/2021 Dr Yejna Narain Medical Officer Department of Internal Medicine GJGMR Hospital RE: PERMISSION TO CONDUCT RESEARCH AT STANGER HOSPITAL. Dear Dr Y Narain; I have pleasure in informing you that permission has been granted to you by Stanger Hospital to conduct research on: PREVALENCE AND PATTERNS OF COMORBIDITIES IN ADULT HIV- RELATED ADMISSIONS IN A PUBLIC REGIONAL HOSPITAL IN KWAZULU NATAL Please note the following: 1. Please ensure that you adhere to all policies, procedures, protocols and guidelines of the Department of Health with regards to this research. 2. This research will only commence are this office has become confirmation from the Provincial Health Research Committee in the KZN Department of Health. 3. Please ensure this office is informed before you commence your research. 4. Stanger Hospital will not provide any resources for this research. 5. You will be expected to provide feedback on your findings to GJGMR Hospital. Thanking your Senior Manager: Medical Services			OFFICE OF THE SENIOR M	
EXT: 6015 DATE: /07/2021 Dr Yejna Narain Medical Officer Department of Internal Medicine GJGMR Hospital RE: PERMISSION TO CONDUCT RESEARCH AT STANGER HOSPITAL. Dear Dr Y Narain: I have pleasure in informing you that permission has been granted to you by Stanger Hospital to conduct research on: PREVALENCE AND PATTERNS OF CONFORBIDITIES IN ADULT HIV- RELATED ADMISSIONS IN A PUBLIC REGIONAL HOSPITAL IN KWAZULU NATAL Please note the following: 1. Please ensure that you adhere to all policies, procedures, protocols and guidelines of the Department of Health with regards to this research. 2. This research will only commence ance this office has become confirmation from the Provincial Health Research Committee in the KZN Department of Health. 3. Please ensure this office is informed before you commence your research. 4. Stanger Hospital will not provide any resources for this research. 5. You will be expected to provide feedback on your findings to GJGMR Hospital. Thanking you Senior Manager: Medical Services				
EXT: 6015 DATE: /07/2021 Dr Yejna Narain Medical Officer Department of Internal Medicine GJGMR Hospital RE: PERMISSION TO CONDUCT RESEARCH AT STANGER HOSPITAL. Dear Dr Y Narain: I have pleasure in informing you that permission has been granted to you by Stanger Hospital to conduct research on: PREVALENCE AND PATTERNS OF CONFORBIDITIES IN ADULT HIV- RELATED ADMISSIONS IN A PUBLIC REGIONAL HOSPITAL IN KWAZULU NATAL Please note the following: 1. Please ensure that you adhere to all policies, procedures, protocols and guidelines of the Department of Health with regards to this research. 2. This research will only commence ance this office has become confirmation from the Provincial Health Research Committee in the KZN Department of Health. 3. Please ensure this office is informed before you commence your research. 4. Stanger Hospital will not provide any resources for this research. 5. You will be expected to provide feedback on your findings to GJGMR Hospital. Thanking you Senior Manager: Medical Services				
DATE: /07/2021 Dr Yejna Narain Medical Officer Department of Internal Medicine GJGMR Hospital RE: PERMISSION TO CONDUCT RESEARCH At STANGER HOSPITAL. Dear Dr Y Narain: I have pleasure in informing you that permission has been granted to you by Stanger Hospital to conduct research on: PREMALENCE AND PATTERNS OF COMORBIDITES IN ADULT HIV- RELATED ADMISSIONS IN A PUBLIC REGIONAL HOSPITAL IN KWAZULU NATAL Please note the following  1. Please ensure that you adhere to all policies, procedures, protocols and guidelines of the Department of Health with regards to this research. 2. This research will boly commercies ance this office has been commerce your research. 3. Please ensure that you adhere to all policies for this research. 3. Please ensure that office informed before you commerce your research. 3. Stanger Hospital will not provide feedback on your findings to GJGMR Hospital. Thanking you Senior Manager: Medical Services				Enquiries: Dr. G. Lopez
Dr Yejna Narain Medical Officer Department of Internal Medicine GJGMR Hospital RE: PERMISSION TO CONDUCT RESEARCH AT STANGER HOSPITAL. Dear Dr Y Narain; I have pleasure in informing you that permission has been granted to you by Stanger Hospital to conduct research on: PREVALENCE AND PATTERNS OF COMORBIDITIES IN ADULT HIV- RELATED ADMISSIONS IN A PUBLIC REGIONAL HOSPITAL IN KWAZULU NATAL Please note the following: 1. Please ensure that you adhere to all policies, procedures, protocols and guidelines of the Department of Health with regards to this research. 2. This research will only commence ance this office has receive confirmation from the Provincial Health Research Committee in the KZN Department of Health. 3. Please ensure that office is informed before you commence your research. 4. Stanger Hospital will not provide any resources for this research. 5. You will be expected to provide feedback on your findings to GJGMR Hospital. Thanking your Senior Manager: Medical Services				
<ul> <li>Medical Officer</li> <li>Department of Internal Medicine</li> <li>GJGMR Hospital</li> <li>RE: PERMISSION TO CONDUCT RESEARCH AT STANGER HOSPITAL.</li> <li>Dear Dr Y Narain;</li> <li>I have pleasure in informing you that permission has been granted to you by Stanger Hospital to conduct research on: PREMALENCE AND PATTERNS OF CONCORBIDITIES IN ADULT HIV-RELATED ADMISSIONS IN A PUBLIC REGIONAL HOSPITAL IN KWAZULU NATAL.</li> <li>Please note the following: <ol> <li>Please ensure that you adhere to all policies, procedures, protocols and guidelines of the Department of Health with regards to this research.</li> <li>This research will bely commence of you commence your research.</li> <li>Stanger Hospital will not provide any resources for this research.</li> <li>You will be expected to provide feedback on your findings to GJGMR Hospital.</li> </ol> </li> <li>Thanking you: </li> </ul>				DATE: /07/2021
<ul> <li>Medical Officer</li> <li>Department of Internal Medicine</li> <li>GJGMR Hospital</li> <li>RE: PERMISSION TO CONDUCT RESEARCH AT STANGER HOSPITAL.</li> <li>Dear Dr Y Narain;</li> <li>I have pleasure in informing you that permission has been granted to you by Stanger Hospital to conduct research on: PREMALENCE AND PATTERNS OF CONCORBIDITIES IN ADULT HIV-RELATED ADMISSIONS IN A PUBLIC REGIONAL HOSPITAL IN KWAZULU NATAL.</li> <li>Please note the following: <ol> <li>Please ensure that you adhere to all policies, procedures, protocols and guidelines of the Department of Health with regards to this research.</li> <li>This research will bely commence of you commence your research.</li> <li>Stanger Hospital will not provide any resources for this research.</li> <li>You will be expected to provide feedback on your findings to GJGMR Hospital.</li> </ol> </li> <li>Thanking you: </li> </ul>	Dr Yei	na Narain		
<ul> <li>Department of Internal Medicine GJGMR Hospital</li> <li>RE: PERMISSION TO CONDUCT RESEARCH AT STANGER HOSPITAL.</li> <li>Dear Dr Y Narain;</li> <li>I have pleasure in informing you that permission has been granted to you by Stanger Hospital to conduct research on: PREMALENCE AND PATTERNS OF COMORBIDITIES IN ADULT HIV- RELATED ADMISSIONS IN A PUBLIC REGIONAL HOSPITAL IN KWAZULU NATAL.</li> <li>Please note the following: <ol> <li>Please ensure that you adhere to all policies, procedures, protocols and guidelines of the Department of Health with regards to this research.</li> <li>This research will only commence once this office has received confirmation from the Provincial Health Research Committee in the KZN Department of Health.</li> <li>Please ensure this office is informed before you commence your research.</li> <li>Stanger Hospital will not provide any resources for this research.</li> <li>You will be expected to provide feedback on your findings to GJGMR Hospital.</li> </ol> </li> <li>Thanking you;</li> </ul>				
RE: PERMISSION TO CONDUCT RESEARCH AT STANGER HOSPITAL. Dear Dr Y Narain; I have pleasure in informing you that permission has been granted to you by Stanger Hospital to conduct research on: PREVALENCE AND PATTERNS OF COMORBIDITIES IN ADULT HIV- RELATED ADMISSIONS IN A PUBLIC REGIONAL HOSPITAL IN KWAZULU NATAL Please note the following: 1. Please ensure that you adhere to all policies, procedures, protocols and guidelines of the Department of Health with regards to this research. 2. This research will only commence once this office has received confirmation from the Provincial Health Research Committee in the KZN Department of Health. 3. Please ensure this follipe is informed before you commence your research. 4. Stanger Hospital will not provide any resources for this research. 5. You will be expected to provide feedback on your findings to GJGMR Hospital. Thanking you Senior Manager: Medical Services			ernal Medicine	
<ul> <li>Dear Dr Y Narain;</li> <li>I have pleasure in informing you that permission has been granted to you by Stanger Hospital to conduct research on: PREVALENCE AND PATTERNS OF COMORBIDITIES IN ADULT HIV-RELATED ADMISSIONS IN A PUBLIC REGIONAL HOSPITAL IN KWAZULU NATAL</li> <li>Please note the following:</li> <li>1. Please ensure that you adhere to all policies, procedures, protocols and guidelines of the Department of Health with regards to this research.</li> <li>2. This research will only commence once this office has received confirmation from the Provincial Health Research Committee in the KZN Department of Health.</li> <li>3. Please ensure this office is informed before you commence your research.</li> <li>4. Stanger Hospital will not provide any resources for this research.</li> <li>5. You will be expected to provide feedback on your findings to GJGMR Hospital.</li> </ul> Thanking you Senior Manager: Medical Services	GJGM	R Hospital		
<ul> <li>Dear Dr Y Narain;</li> <li>I have pleasure in informing you that permission has been granted to you by Stanger Hospital to conduct research on: PREVALENCE AND PATTERNS OF COMORBIDITIES IN ADULT HIV-RELATED ADMISSIONS IN A PUBLIC REGIONAL HOSPITAL IN KWAZULU NATAL</li> <li>Please note the following:</li> <li>1. Please ensure that you adhere to all policies, procedures, protocols and guidelines of the Department of Health with regards to this research.</li> <li>2. This research will only commence once this office has received confirmation from the Provincial Health Research Committee in the KZN Department of Health.</li> <li>3. Please ensure this office is informed before you commence your research.</li> <li>4. Stanger Hospital will not provide any resources for this research.</li> <li>5. You will be expected to provide feedback on your findings to GJGMR Hospital.</li> </ul> Thanking you Senior Manager: Medical Services		-		
<ul> <li>I have pleasure in informing you that permission has been granted to you by Stanger Hospital to conduct research on: PREVALENCE AND PATTERNS OF COMORBIDITIES IN ADULT HIV-RELATED ADMISSIONS IN A PUBLIC REGIONAL HOSPITAL IN KWAZULU NATAL</li> <li>Please note the following: <ol> <li>Please ensure that you adhere to all policies, procedures, protocols and guidelines of the Department of Health with regards to this research.</li> <li>This research will only commence once this office has received confirmation from the Provincial Health Research Committee in the KZN Department of Health.</li> <li>Please ensure this office is informed before you commence your research.</li> <li>Stanger Hospital will not provide any resources for this research.</li> </ol> </li> <li>Thanking you, Senior Manager: Medical Services</li></ul>	RE: PI	ERMISSION	TO CONDUCT RESEARCH A	I STANGER HOSPITAL.
<ul> <li>I have pleasure in informing you that permission has been granted to you by Stanger Hospital to conduct research on: PREVALENCE AND PATTERNS OF COMORBIDITIES IN ADULT HIV-RELATED ADMISSIONS IN A PUBLIC REGIONAL HOSPITAL IN KWAZULU NATAL</li> <li>Please note the following: <ol> <li>Please ensure that you adhere to all policies, procedures, protocols and guidelines of the Department of Health with regards to this research.</li> <li>This research will only commence once this office has received confirmation from the Provincial Health Research Committee in the KZN Department of Health.</li> <li>Please ensure this office is informed before you commence your research.</li> <li>Stanger Hospital will not provide any resources for this research.</li> </ol> </li> <li>Thanking you, Senior Manager: Medical Services</li></ul>	Door	r V Marain	THE REAL PLANE	THE REAL PROPERTY OF
<ul> <li>conduct research on: PREVALENCE AND PATTERNS OF COMORBIDITIES IN ADULT HIV- RELATED ADMISSIONS IN A PUBLIC REGIONAL HOSPITAL IN KWAZULU NATAL</li> <li>Please note the following: <ol> <li>Please ensure that you adhere to all policies, procedures, protocols and guidelines of the Department of Health with regards to this research.</li> <li>This research will only commence once this office has received confirmation from the Provincial Health Research Committee in the KZN Department of Health.</li> <li>Please ensure this office is informed before you commence your research.</li> <li>Stanger Hospital will not provide any resources for this research.</li> </ol> </li> <li>Thanking you</li> </ul> Senior Manager: Medical Services	Dear L	JI TINATAIN,	TR BUR BUR B	
<ul> <li>conduct research on: PREVALENCE AND PATTERNS OF COMORBIDITIES IN ADULT HIV- RELATED ADMISSIONS IN A PUBLIC REGIONAL HOSPITAL IN KWAZULU NATAL</li> <li>Please note the following: <ol> <li>Please ensure that you adhere to all policies, procedures, protocols and guidelines of the Department of Health with regards to this research.</li> <li>This research will only commence once this office has received confirmation from the Provincial Health Research Committee in the KZN Department of Health.</li> <li>Please ensure this office is informed before you commence your research.</li> <li>Stanger Hospital will not provide any resources for this research.</li> </ol> </li> <li>Thanking you</li> </ul> Senior Manager: Medical Services	I have	pleasure in	informing you that permission h	as been granted to you by Stanger Hospital to
<ul> <li>Please note the following:</li> <li>1. Please ensure that you adhere to all policies, procedures, protocols and guidelines of the Department of Health with regards to this research.</li> <li>2. This research will only commence once this office has received confirmation from the Provincial Health Research Committee in the KZN Department of Health.</li> <li>3. Please ensure this office is informed before you commence your research.</li> <li>4. Stanger Hospital will not provide any resources for this research.</li> <li>5. You will be expected to provide feedback on your findings to GJGMR Hospital.</li> </ul>	condu	ct research	on: PREVALENCE AND PATT	ERNS OF COMORBIDITIES IN ADULT HIV-
<ol> <li>Please ensure that you adhere to all policies, procedures, protocols and guidelines of the Department of Health with regards to this research.</li> <li>This research will only commence once this office has because confirmation from the Provincial Health Research Committee in the KZN Department of Health.</li> <li>Please ensure this office is informed before you commence your research.</li> <li>Stanger Hospital will not provide any resources for this research.</li> <li>You will be expected to provide feedback on your findings to GJGMR Hospital.</li> </ol>	RELA	TED ADMIS	SIONS IN A PUBLIC REGION	AL HOSPITAL IN KWAZULU NATAL
<ol> <li>Please ensure that you adhere to all policies, procedures, protocols and guidelines of the Department of Health with regards to this research.</li> <li>This research will only commence once this office has because confirmation from the Provincial Health Research Committee in the KZN Department of Health.</li> <li>Please ensure this office is informed before you commence your research.</li> <li>Stanger Hospital will not provide any resources for this research.</li> <li>You will be expected to provide feedback on your findings to GJGMR Hospital.</li> </ol>	~			
<ul> <li>Department of Health with regards to this research.</li> <li>2. This research will only commence once this office has received confirmation from the Provincial Health Research Committee in the KZN Department of Health.</li> <li>3. Please ensure this office is informed before you commence your research.</li> <li>4. Stanger Hospital will not provide any resources for this research.</li> <li>5. You will be expected to provide feedback on your findings to GJGMR Hospital.</li> </ul>	Please	e note the to	llowing	
<ul> <li>Department of Health with regards to this research.</li> <li>2. This research will only commence once this office has received confirmation from the Provincial Health Research Committee in the KZN Department of Health.</li> <li>3. Please ensure this office is informed before you commence your research.</li> <li>4. Stanger Hospital will not provide any resources for this research.</li> <li>5. You will be expected to provide feedback on your findings to GJGMR Hospital.</li> </ul>	1	Please ens	ure that you adhere to all policie	es procedures protocols and quidelines of the
<ol> <li>This research will only commence once this office has received confirmation from the Provincial Health Research Committee in the KZN Department of Health.</li> <li>Please ensure this office is informed before you commence your research.</li> <li>Stanger Hospital will not provide any resources for this research.</li> <li>You will be expected to provide feedback on your findings to GJGMR Hospital.</li> </ol> Thanking you Senior Manager: Medical Services				
Provincial Health Research Committee in the KZN Department of Health. <ol> <li>Please ensure this office is informed before you commence your research.</li> <li>Stanger Hospital will not provide any resources for this research.</li> <li>You will be expected to provide feedback on your findings to GJGMR Hospital.</li> </ol> Thanking you Senior Manager: Medical Services	2.			
<ol> <li>Please ensure this office is informed before you commence your research.</li> <li>Stanger Hospital will not provide any resources for this research.</li> <li>You will be expected to provide feedback on your findings to GJGMR Hospital.</li> </ol> Thanking you Senior Manager: Medical Services				
5. You will be expected to provide feedback on your findings to GJGMR Hospital. Thanking you Senior Manager: Medical Services				
Thanking you Senior Manager: Medical Services				
Senior Manager: Medical Services	5.	You will be	expected to provide feedback of	on your findings to GJGMR Hospital.
Senior Manager: Medical Services	Thank	ing your	. /	
	mank	ing you;		
		1		
		1		
	Senio	Manager: M		
			Medical Services	
	Stang	CI I IOSpiter	Medical Services	
	Stang	or riospitor	Medical Services	
	Stang	or riospitor	Medical Services	
	Stang	or riospitor	Medical Services	
	Stang	or riospater	Medical Services	



FROM HOPE TO ACTION THROUGH KNOWLEDGE.

http://etd.uwc.ac.za/

	Department: Health PROVINCE OF KWAZULU-NATAL	DIRECTORATI
Post Tel: Ema	sical Address: 330 Langalibalele Street, Pietermaritzburg Ial Address: Private Bag X9051 033 395 2805/3189/3123 Fax: 033 394 3782 Iit: annuputermentosca	Health Research & Knowledg Managemer
De	ar Dr Y. Narain niversity of the Western Cape)	NHRD Ref: KZ_202106_00
12.034	proval of research	
1.	The research proposal titled 'Prevalence and patter admissions in a public regional hospital in KwaZ Natal Department of Health (KZN-DoH).	
	The proposal is hereby approved for research to be Mpanza Hospital.	undertaken at General Justice Gizenga
2.	You are requested to take note of the following: a. All research conducted in KwaZulu-Natal must on to Covid-19. These include but are not limited to the wearing of personal protective equipment, gatherings.	regulations concerning social distancing
	b. Kindly liaise with the facility manager BEFORE ye conditions in the facility are conducive to the co- are not limited to, an assurance that the numi sufficient to support your sample size requirer infrastructure of the facility car accommodate equipment required for the research.	nduct of your research. These include, but bers of patients attending the facility an ments, and that the space and physica
	<li>c. Please ensure that you provide your letter of encurrent approval expires.</li>	thics re-certification to this unit, when th
	d. Provide an interim progress report and final report research is complete to HEALTH RESEARCH & 102, PRIVATE BAG X9051, PIETERMARITZBU hrkm@kznhealth.gov.za	AND KNOWLEDGE MANAGEMENT, 10 RG, 3200 and e-mail an electronic copy t
	<ul> <li>Please note that the Department of Health shall i as a result of this study.</li> </ul>	not be held liable for any injury that occur

Yours Sincerely

Dr E Lutge Chairperson, Health Research Committee Date: 21 July 2021

Fighting Disease, Fighting Poverty, Giving Hope